

PRODUCT CATALOG VIDEO SECURITY & ACCESS CONTROL SOLUTIONS



avigilon

THE FIRST AND ONLY MISSION-CRITICAL ECOSYSTEM

Motorola Solutions has created the mission-critical ecosystem built for commercial business. It shares knowledge across your entire operation to enable powerful collaboration, streamline workflows and drive performance. A single platform — where communications, software, video and services operate seamlessly together — to reveal the insights which drive meaningful change.



SAFETY REIMAGINED

VIDEO SECURITY & ACCESS CONTROL

> MANAGED & SUPPORT SERVICES

COMMAND CENTER SOFTWARE

VIDEO SECURITY & ACCESS CONTROL

KNOW WHAT IS HAPPENING. ACT WITH CERTAINTY.

Our expansive portfolio of cameras, access control, infrastructure and management software is combined with powerful, AI-enabled analytics that take your video system from passive observer to active partner.

With high-definition cameras that continuously scan, analyze and learn from their environment, you get unprecedented visual detail combined with situational awareness to inform the best response. Investigations that once took hours or days, now take minutes with advanced search capabilities and integrations across the ecosystem that enable effortless sharing and collaboration.

At Motorola Solutions, we create a safe world.

RISK GROWS IN THE GAPS

SOLUTIONS FOR COMMERCIAL BUSINESS

The lack of visibility to what's happening in your business creates inefficiencies, leads to poor decision making and allows risk to thrive. We're shaping the future of business with an adaptable network of cameras with built-in intelligence to bring forward the information enterprise needs to do its work.

Fixed and mobile security solutions capture the critical details that our integrated analytics platform scans to identify the relevant information to share across the organization. When analytics work for you to identify patterns, hotspots and unusual activities, you have the knowledge to protect your business and grow. Our vision is to turn the masses of data that video networks capture into a powerful engine of unprecedented insights and data-driven decision making. So resources are better deployed, performance is driven, and risk is removed.

CONTENTS



$^{\mathcal{I}}$ FIXED CAMERAS & SENSORS 6

H6 Mini Dome Cameras	7
H5 Pro Cameras	8
H5A Cameras	9
H5A Fisheye Cameras	11
H5A Corner Cameras	12
H5A Dual Head Cameras	13
H5A Modular Cameras	14
H5A PTZ Cameras	15
H5A IR PTZ Cameras	16
H5A Rugged PTZ Cameras	17
H5SL Cameras	18
H5M Cameras	19
H4 Multisensor Cameras	20
H4 Thermal Cameras	21
H4 Elevated Temperature Detection (ETD) Solution	22
H4 Video Intercom	23
Halo Smart Sensor	24
FIPS Cryptography Support	25
Fixed Camera Accessories	26



VIDEO INFRASTRUCTURE 29

AI NVRs	30
NVRs	31
NVR & Workstations	32
NVR Premium FIPS Series	33
HD Video Appliances	34
ES Appliance	34
ACC ES Rugged Appliance	35
Avigilon Video Archive	36
Avigilon AI Appliance	37
IP Horn Speaker	38

((\\)) ENTERPRISE-GRADE PRIVATE BROADBAND

```
40
```

39

_

BODY-WORN CAMERAS 41

42
43
44
45
46
47

MOTOROLA SOLUTIONS 48 INTEGRATIONS

Concealed Weapons Detection (CWD)	49
Compass Decision Management System	50

LICENSE PLATE RECOGNITION SOLUTIONS 51

H4 License Plate Capture Cameras	52

VIDEO MANAGEMENT

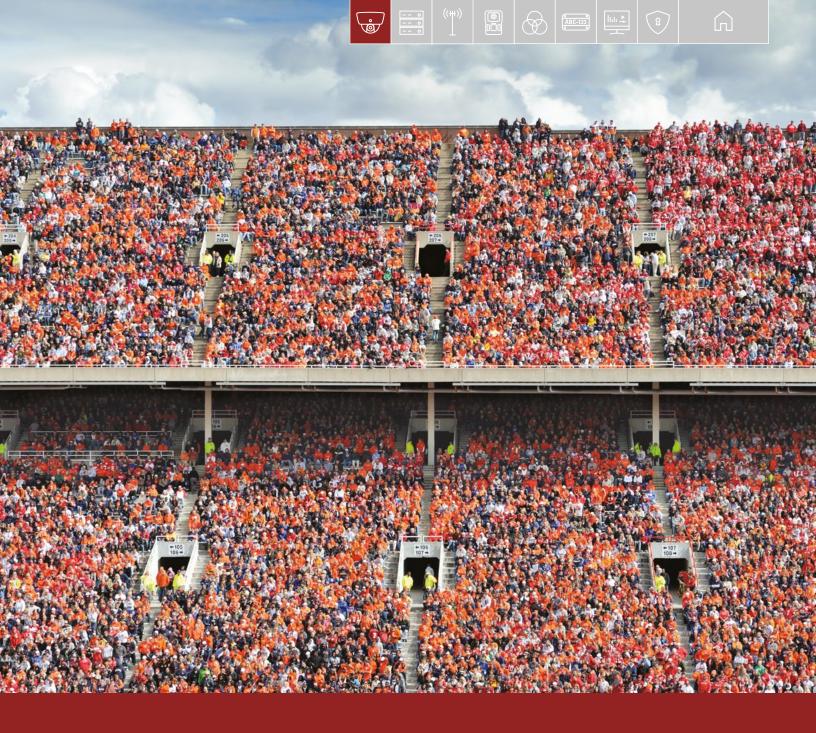
For Fixed Video	
Avigilon Control Center (ACC) Software	54
Avigilon Cloud Services (ACS) Platform	56
Smart Assurance Plan	57
For Mobile Video	
VideoManager Software	58

R ACCESS CONTROL 59

ACM Software	60
Access Control Manager (ACM) System	61
Controllers & Sub-Panels	62
Readers & Credentials	63
Power Supplies	67
Wireless Lock Integrations	68
Federal Government Solutions	70
Biometric Solutions	71
Visitor Management	72
Intrusion Panels	73
ACM Verify Virtual Stations	74

Nitro

53





FIXED CAMERAS

Motorola Solutions offers a complete video security solution, with cutting-edge camera and sensor technologies that are embedded with features such as smart analytics to help focus your attention on the events that matter most. Our fixed camera portfolio includes cameras and technologies for any application, from 1–61 MP resolution in fixed, moving and multisensor options, to infrared (IR) and LightCatcher[™] technology to help you see more in dark environments, to a 360-degree view for broad coverage with fewer cameras.

H6 MINI DOME CAMERA

Protect indoor spaces with this small yet mighty camera that combines high-quality images of up to 5 MP, a wide field of view and efficient bandwidth management in a compact design.

SPECIFICATIONS

MODEL NAME

Min. Illumination

MUDEL NAME	2 MP H6 MINI DUME	3 IVIP H6 IVIINI DUIVIE	5 WIP H6 MINI DUME		
PART NUMBER	2.0C-H6M-D1-IR 2.0C-H6M-D1	3.0C-H6M-D1-IR 3.0C-H6M-D1 3.0C-H6M-D2-IR	5.0C-H6M-D1-IR 5.0C-H6M-D2-IR		
Resolution (B)	2.0 MP	3.0 MP 5.0 MP			
Image Sensor		1/2.8 " Progressive Scan CMOS			
Max. Dynamic Range (dB)		WDR Off: 100 dB WDR On: 120 dB			
Max. Image Rate		(50 Hz/60 Hz): 25 fps/30 fps			
Environmental		N/A			
Operating Temperature		-10 °C to +50 °C (14 °F to 122 °F)			
LENS & IR ILLUMINATION	2 MP H6 MINI DOME	3 MP H6 MINI DOME	5 MP H6 MINI DOME		
Lens	2.95 mm fixed	D1: 2.95 m D2: 2.4 m			
IR Illumination (high power 850 nm LEDs)		10 m (33 ft) max. distance at 0 lux			
Horizontal Field of View (HFOV)	(16:9) 108°	D1: 100° D2: 123°			
Vertical Field of View (HFOV)	(16:9) 61°	D1: (4:3) 75° 16:9) 54° D2: (4:3) 93° (16:9) 69°			
	With IR: 0	With I	R: 0		

Without IR: 0.005 lux in monochrome mode;

0.01 lux in color mode



AUDIO, POWER & STORAGE

Audio Input/Output	N/A
External I/O Terminals	N/A
Power Consumption	6 W
Power Source	PoE: IEEE 802.3af Class 2 compliant
Onboard Storage	microSD/microSDHC/microSDXC slot – video speed class card required. Class V10 or better recommended.

Without IR: 0.01 lux in monochrome mode;

0.02 lux in color mode

¹ Analytic capabilities include Unusual Activity Detection and classified object motion detection only.

² Additional license required — see page 25.



5 MP H6 MINI DOME



H5 PRO CAMERAS

MSRP FROM \$4,426

The Avigilon H5 Pro Camera Line captures the best-in-class image details over vast areas, providing maximum coverage options through our most powerful and innovative ultra high definition cameras yet.

ŵ

SPECIFICATIONS		1	orean		
MODEL NAME	8 MP (4K ULTRA HD) H5 PRO	16 MP H5 PRO	26 MP H5 PRO	40 MP H5 PR0	61 MP H5 PRO
PART NUMBER	8C-H5PRO-B	16C-H5PRO-B	26C-H5PRO-B	40C-H5PRO-B	61C-H5PRO-B
Resolution	8 MP (4K)	16 MP (5K)	26 MP (6K)	40 MP (8K)	61 MP (10K)
Image Sensor (progressive scan CMOS)	2	27.2 mm (Type 1.8)		43.3 mm (Type 2.7)	
Max. Dynamic Range			WDR Off: 70 dB WDR On: 120 dB		
Max. Image Rate (50 Hz / 60 Hz)	WDR Off: 25 fps / 24fps WDR On: 16.7 fps / 17.1 fps		16:9: 16.7 fps / 17.1 fps 3:2: 14.3 fps / 15 fps	WDR Off: 10 fps WDR On: 8.3 fps / 8.6 fps	3:2: 7 fps 16:9: 8.3 fps / 8.6 fps
Max. IR Illumination Distance			_		
Environmental	IP66 rating for water resistance with optional appropriate housing				
Lens	Dependent on selected lens capability – see page 26 for lens options				

KEY FEATURES

	Next-Generation Video Analytics ¹	•	Unusual Activity Detection ¹
	Avigilon Appearance Search Technology ¹		Facial Recognition Technology ¹
FIPS 140-2	FIPS-Compliant Cryptography Available ²	Ŷ	Compliant with ONVIF Profile G
: []	Extended Temperature Range	γWk	H.264 & H.265 HDSM SmartCodec Technology, Motion JPEG
	LightCatcher Technology		Wide Dynamic Range
⊲ »	Audio Recording Capabilities ³		No Face Mask Detection & Occupancy Counting ¹
LEA	RN MORE		

AUDIO, POWER & STORAGE

Audio Compression Method	Opus, G.711 PCM 8 kHz
Audio Input/Output	Line level I/O, A/V mini-jack (3.5mm)
External I/O Terminals	Alarm in, alarm out
External Power Source	VDC: 12 V \pm 10%, 18 W; VAC: 24 V \pm 10%, 21 VA
PoE Power Source	IEEE802.3at Class 4 compliant
Onboard Storage	2xmicroSD/microSDHC/microSDXC slot – video speed class required. Class V10 or better recommended.

¹ Not available on H5 Pro 61 MP models.

² Additional license required — see page 25. ³ Optional.

H5A CAMERAS

Features next-generation video analytics to provide a smarter and more powerful video security solution from the moment you set it up.

SPECIFICATIONS		avi	SiLON		L			[avisiLon	į			Ĺ	avioiLon	1	
MODEL NAME	H5A D	OME (IN	DOOR SURFACE)	H5/	DOME	IN-CEILING)	H5/	DOME (OUTDOO	R SURF	ACE)		H5A DO	ME (PEN	DANT)	
PART NUMBER		R .0C-	H5A-D 📘		R .0C-H	5A-DCL		B .0	C-H5A-D	0			B .0	C-H5A-D	PL	
WITH OPTIONAL IR ILLUMINATORS		B .0C-H	5A-D L -IR	0	B.0C-H5/	A-DC L -IR		R .00	-H5A-DO	l-IR			R .0C	H5A-DP	L-IR	
Resolution (MP) 🚯	2	4	6 8	0	4	6 8	0	4	6	6	8	0	4	6	6	8
Max. Dynamic Range (dB)	132	126	120	132	126	120	132	126	126	1	20	132	126	126	12	20
Max. IR Illumination Distance (at 0 lux)	35 m	(115 ft)	30 m (98 ft)	35 m (115 ft)	30 m (98 ft)	35 m	(115 ft)	-	30 m	(98 ft)	35 m	(115 ft)	_	30 m	(98 ft)
Image Sensor (progressive scan CMOS)	1/	2.8"	1/1.8"	1/2	2.8"	1/1.8"		1/2.8"		1/	1.8"		1/2.8"		1/1	1.8"
Environmental			-	_					IP66	/ IP67 we	eather rat	ing, IK10	impact ra	ting		
Onboard Storage			microS	SD / micro	SDHC / m	icroSDXC slot –	video spee	d class re	quired. Cla	ass V10 c	or better r	ecommen	ded.			

ŵ

LENS OPTIONS

		•													
	3.3-9 mm	Angle of View		34° – 99°	34° – 92°	-									
0	F1.3, P-Iris	Minimum Illumination	Color	0.027	0.03	-	0.027	0.03		0.027	0.03		0.027	0.03	
		(lux)	Mono	0.014	0.015	_	0.014	0.015	-	0.014	0.015	-	0.014	0.015	-
	4.9-8 mm	Angle of View		-	-	52° – 92°	-	-	52° - 92°		-	52° - 92°		-	52° – 92°
0	F1.8,	Minimum Illumination	Color			0.055			0.055			0.055			0.055
	P-Iris	(lux)	Mono	-	_	0.028	-	_	0.028		-	0.028		_	0.028
	9-22mm	Angle of View		14° -	- 31°	_	14° -	- 31°	-		14° – 31°	-		14° – 31°	-
2	F1.6,	Minimum Illumination	Color	0.052	0.058	_	0.052	0.058	_	0.052	0.058	-	0.052	0.058	_
	P-Iris	(lux)	Mono	0.026	0.029	-	0.026	0.029	-	0.026	0.029	-	0.026	0.029	_

KEY FEATURES Next-Generation Video Analytics LightCatcher

Technology

0

Compliant with ONVIF® Profile S, T and G



and Focus

LEARN MORE

Maximum Image Rate of 30 fps

Wide Dynamic **Range Support**

H.264 & H.265 HDSM SmartCodec[™] Technology, Motion JPEG ЯМК

FIPS (**FIPS-Compliant** 140-2 Cryptography Available¹

▣

 \sim

AUDIO & POWER

Audio Compression Method	Opus, G.711 PCM 8 kHz
Audio Input/Output	Line level input/output
External I/O Terminals	Alarm in, alarm out
External Power Source	VDC: 12V, VAC: 24V
PoE Power Source	IEEE802.3af Class3 compliant

¹ Additional license required — see page 25.

Part number varies based on camera resolution () and lens option number (). ONVIF is a trademark of ONVIF, Inc.

MSRP FROM \$1,180



H5A CAMERAS

Features next-generation video analytics to provide a smarter and more powerful video security solution from the moment you set it up.

MSRP FROM \$1,180



LEN	IS OPTIONS ³ 📘	(REMOTE ZOOM AND FOCUS)						
	3.3-9 mm F1.3, P-Iris	Angle of View	$34^\circ - 99^\circ$	$34^\circ - 92^\circ$	-	34° - 99°	34° - 92°	_
2		Minimum Illumination (color / monochrome)	0.027 lux / 0.014 lux	0.03 lux / 0.015 lux	-	0.027 lux / 0 lux²	0.03 lux / 0 lux ²	_
	4.9-8 mm	Angle of View	-	-	52° - 92°		_	52° – 92°
2	4.9-8 mm F1.8, P-Iris	Minimum Illumination (color / monochrome)	-		0.055 lux / 0.028 lux	-		0.055 lux / 0 lux²
	9-22 mm	Angle of View	-	14° – 31°	_		14° - 31°	_
3	9-22 mm F1.6, P-Iris	Minimum Illumination (color / monochrome)	-	0.058 lux / 0.029 lux	-	0.052 lux / 0 lux²	0.058 lux / 0 lux²	_
	47.04.0 mm	Angle of View	4.1°-60°			-	-	
0	4.7-84.6 mm F1.6, P-iris	Minimum Illumination (color / monochrome)	0.039 lux / 0.02 lux			-	-	

KEY FEATURES

Next-Generation Video Analytics

LightCatcher

Technology

Compliant with ONVIF®







Remote Zoom and Focus

LEARN MORE

\bigcirc	Maximum Image Rate of 30 fps	
Y	Rate of 30 fps	

- Wide Dynamic Range Support
- H.264 & H.265 HDSM SmartCodec[™] Technology, Motion JPEG ЯWК

FIPS-Compliant 140-Cryptography Available⁴

圓

 \sim

AUDIO & POWER

Audio Compression Method	Opus, G.711 PCM 8 kHz
Audio Input/Output	Line level input/output
External I/O Terminals	Alarm in, alarm out
External Power Source	VDC: 12V, VAC: 24V
PoE Power Source	IEEE802.3af Class3 compliant

¹ With 9-22 mm lens. Max IR illumination distances varies based on lens and temperature please refer to camera datasheet.

² With optional IR.

³ Not all resolutions and lens combinations are valid. Please see product datasheet for details. ⁴ Additional license required — see page 25.

Part number varies based on camera resolution () and lens option number ().

H5A FISHEYE CAMERAS

MSRP FROM \$1,048

Provides 360° panoramic views of large areas from a single vantage point. Offers superior situational awareness with no blind spots for a cost-effective solution, along with multiple mounting and accessory options for easy installation.

ė





SPECIFICATIONS

MODEL NAME	SURFACE M	OUNT DOME	IN-CEILING MOUNT INDOOR DOME		
PART NUMBER WITH OPTIONAL IR ILLUMINATORS	8.0C-H5A-FE-D01 8.0C-H5A-FE-D01-IR	12.0W-H5A-FE-D01 12.0W-H5A-FE-D01-IR	8.0C-H5A-FE-DC1	12.0W-H5A-FE-DC1	
Resolution	8 MP	12 MP	8 MP	12 MP	
Active Pixels	2048 x 2048	3008 x 3008	2048 x 2048	3008 x 3008	
Image Sensor (progressive scan CMOS)	1/1.8″	1/2.3"	1/1.8″	1/2.3"	
Max. Dynamic Range		120+	dB		
Max. Image Rate (50 Hz / 60 Hz)		25 fps /	30 fps		
Max. IR Illumination Distance (high power 850 nm LEDs, at 0 lux)	17 m (55 ft)	12 m (39 ft)	_	_	
Environmental	IK10 Impact Rating, IP66	and IP67 Weather Rating	IP5X Rating		

LENS					
Fisheye,	Field of View	360°	-	360°	-
1.4 mm, F/2.0	Minimum Illumination (color / monochrome)	With IR: 0 lux Without IR: (0.2 lux / 0.1 lux)	_	Without IR: (0.2 lux / 0.1 lux)	_
Fisheye,	Field of View	-	360°	-	360°
1.6 mm, F/2.0	Minimum Illumination (color / monochrome)	-	With IR: 0 lux Without IR: (0.38 lux / 0.19 lux)	_	Without IR: (0.38 lux / 0.19 lux)

 \sim

KEY FEATURES Next-Generation Video Analytics **Unusual Activity** ×. Detection Avigilon Appearance Occupancy Search Technology Counting Wide Dynamic 0 Compliant with ONVIF Range Support Profile S, T and G H.264 & H.265 HDSM FIPS **FIPS-Compliant X**Mk SmartCodec Technology, Motion JPEG 140-2 Cryptography Available¹ Adaptive IR ir€‡ Technology² **LEARN MORE** Ð

AUDIO, POWER & STORAGE

Audio Compression Method	Opus, G.711 PCM 8 kHz
Audio Input/Output	Line level input and output and built-in microphone (can be enabled)
External I/O Terminals	Alarm in, alarm out
External Power Source	With IR: VDC: 12 V $\pm 10\%$, 26 W min Without IR: VDC: 12 V $\pm 10\%$, 11 W min
PoE Power Source	With IR: PoE+: IEEE 802.3at Class 4 Without IR: PoE: IEEE 802.3af Class 3
Onboard Storage	2 × microSD/microSDHC/microSDXC slot – video speed class required. Class V10 or better recommended. Currently one of the two SD card slots is available for onboard storage.

¹ Additional license required — see page 25.

² Adaptive IR technology available on surface mount only.

H5A CORNER CAMERAS

Anti-ligature, no-grip and vandal-resistant, the H5A Corner camera can handle the harshest attempts to destroy, detach, attach to or disable it in high-risk environments.

SPECIFICATIONS

MODEL NAME		H5A CORNER, S	TAINLESS STEEL	H5A CORNER, COLD-ROLLED STEEL					
PART NUMBER	1	R C-H5A-	CR1-IR-SS	B C-H5A-CR1-IR					
Resolution (B)		3 MP	6 MP	3 MP	5 MP				
Image Sensor			1/2.8" progressive	scan CMOS					
Max. Dynamic Ra	ange		WDR Off: 8 WDR On: 12						
Max. Image Rate	e (50 Hz / 60 Hz)		WDR Off: 25 fps / 30 fps WDR On: 20 fps / 20 fps						
Max. IR Illuminat	tion Distance ¹ (high power 940 nm LED)		15 m (49 ft)						
Environmental			IP66 and IP67 Weather Rating, NEMA 4X Enclosure Rating, IK10+ Impact Rating IK10+ Impact Rating						
LENS (REMOTE	ZOOM AND FOCUS)								
	Horizontal Angle of View (16:9 and 4:3)		34° – 10	5°					
3 - 9 mm,	Vertical Angle of View (16:9 / 4:3)		19° – 57° / 26	6° – 77°					

F1.3, P-Iris Minimum Illumination (color / monochrome)

0.027 lux in color mode, 0.014 lux in monochrome mode, 0 lux with IR $\,$

KEY FEATURES



AUDIO, POWER & STORAGE

Audio Compression Method	Opus, G.711 PCM 8 kHz
Audio Input/Output	Line level I/O or built-in microphone
External I/O Terminals	Alarm In, Alarm Out
External Power Source	VDC: 12 V \pm 10%, 12 W min; VAC: 24 V \pm 10%, 13 VA min
PoE Power Source	IEEE802.3af Class 3 compliant
Onboard Storage	microSD/microSDHC/microSDXC slot – video speed class required. Class V10 or better recommended.

¹ IR illumination power may be reduced at higher operating temperatures. ² Additional license required — see page 25.

Part number varies based on camera resolution ().







H5A DUAL HEAD CAMERAS

The new Avigilon H5A Dual Head Camera is a cost-effective and low profile dual-sensor camera that brings enhanced security to any site, by increasing coverage and minimizing blind posts for those hard to secure areas.

SPECIFICATIONS

MODEL NAME	SURFACE MOUNT DUAL HEAD CAMERA					
PART NUMBER	R C -H5DH-D01-IR					
Resolution 🚯	() MP (2x 3 MP) () MP (2x 5 MP)					
Image Sensor	1/2.7" progressive scan CMOS					
Max. Dynamic Range	WDR Off: up to 82 dB, WDR On: up to 120 dB					
Max. Image Rate (50 Hz / 60 Hz)	Analytics ¹ : 24 fps / 25 fps High Frame Rate Mode: 30 fps / 25 fps	Analytics ¹ : 15 fps / 12.5 fps High Frame Rate Mode: 24 fps / 20 fps				
Max. IR Illumination Distance ² (high power 850 nm LED)	Wide: 15 m (49 ft) , Tele: 30 m (98 ft)				
Environmental	UL/CSA/IEC 60950-22, IEC 62262 IK10 Impact Rating					
Lens	3.35-7.0 mm, F/1.93 remote focus and zoom					

KEY FEATURES

	Next-Generation Video Analytics	•	Unusual Activity Detection
	Avigilon Appearance Search Technology		Facial Recognition Technology
	Wide Dynamic Range Support	Ŷ	Compliant with ONVIF Profile S and T
FIPS 140-2	FIPS-Compliant Cryptography Available ³	ł₩ķ	H.264 & H.265 HDSM SmartCodec Technology, Motion JPEG
	Extended Temperature Range	\bigcirc	Invisible IR LED Light
	LightCatcher Technology	∟ "	Audio Recording Capabilities (Optional)
	No Face Mask Detection, Oo Social Distancing Technolog		γ Counting,
LEA	RN MORE		

AUDIO, POWER & STORAGE

Audio Compression Method	Opus, G.711 PCM 8 kHz
Audio Input/Output	Line level I/O
External I/O Terminals	Alarm In, Alarm Out
External Power Source	13W max
PoE Power Source	IEEE802.3af Class 3 compliant
Onboard Storage	2 × microSD/microSDHC/microSDXC slot – video speed class required. Class V10 or better recommended. Currently one of the two SD card slots is available for onboard storage.


¹ Maximum image rate with analytics enabled on all sensors.

² IR illumination power may be reduced at certain operating temperatures.

² Additional license required — see page 25.

Part number varies based on camera resolution ().





MSRP FROM \$1,951

H5A MODULAR CAMERA

MSRP FROM \$1,098*

The smallest Avigilon camera is designed for areas with limited space or that require a discreet monitoring solution.


ൎ

SPECIFICATIONS: IMAGER MODULES





	10			
MODEL NAME	RIGHT ANGLE IMAGER MODULE	RIGHT ANGLE IMAGER MODULE MICRO BULLET IMAGER MODULE		
PART NUMBER	3C-H5MOD-RP4	3C-H5MOD-MB2	5C-H5MOD-MB2	
Resolution (MP)	3.0 MP	3.0 MP	5.0 MP	
Image Sensor	1/2.7 ″ P	1/2.7 " Progressive Scan		
Max. Dynamic Range (dB)		WDR Off: 82 dB WDR On: 120 dB		
Max. Image Rate	(50 Hz/60	(50 Hz/60 Hz): 25 fps/30 fps		
Operating Temperature	-30 °C to +60	-30 °C to +60 °C (-22 °F to 140 °F)		
Environmental	N/A	N/A IP66 Weather Rating		
Lens	3.7 mm fixed pinhole aperture	3.7 mm fixed pinhole aperture 2.8 mm fixed		
Horizontal Angle of View (HFOV)	92°	92° 110°		
Vertical Angle of View (VFOV)	53°	53° 80°		
Min. Illumination		0.1 lux		





MAIN UNIT

MODEL NAME		MAIN UNIT	
PART NUMBER		H5A-MOD-2P	
Max. Image Rate	High Frame Rate: (50 Hz/60 Hz)	(≤ 6 MP) 25 fps/30 fps (8 MP) 25 fps/24 fps (10 MP) 20 fps/24 fps	
(Based on combined resolution of 1 or 2 imager modules)	Full Feature Mode: (50 Hz/60 Hz)	(≤ 5 MP) 25 fps/30 fps (6 MP) 25 fps/24 fps (8 MP) 20 fps/20 fps (10 MP) 12.5 fps/15 fps	
Max. Dynamic Range		120 dB	
Operating Temperature		-10 °C to +60 °C (14 °F to 140 °F)	
Audio Compression Method		G.711 PCM 8 kHz, Opus	
Audio Input/Output		Line level input and output	
External I/O Terminals		Alarm In, Alarm Out	
Power Consumption		13 W Max	
Power Source		VDC: 12 V +/-10%, 11.5 W min PoE: IEEE 802.3af Class 3 compliant	
Onboard Storage		2 x microSD/microSDHC/microSDXC slots - video speed class card required. Class V10 or better recommended. One of the two SD card slots is available for onboard storage.	

H5A PTZ CAMERAS

MSRP FROM \$3,526

Combines 360° views for wide area coverage and powerful 36x zoom for long range, evidentiary detail to help you monitor vast areas with ease.





MODEL NAME INDOOR IN-CEILING INDOOR/OUTDOOR PENDANT PART NUMBER RC-H5A-PTZ-DC36 RC-H5A-PTZ-DP36 8 MP 🕗 MP 4 MP 🕗 MP Resolution 🚯 🕘 MP 8 MP Image Sensor 1/2.5" Type "Exmor R" CMOS Sensor 1/2.8" progressive scan CMOS 1/2.5" Type "Exmor R" CMOS Sensor 1/2.8" progressive scan CMOS Optical Zoom Image Stabilization Off: 36x, Image Stabilization On: 30x Pan 360°, endless, 300°/second Tilt -10° to 90°, e-Flip, 300°/second True WDR: 120+ dB Digital WDR: 100+ dB True WDR: 120+ dB Digital WDR: 100+ dB Max. Dynamic Range Max. Image Rate 60 fps 30 fps 60 fps 30 fps IK10 Impact Rating, IP66 and IP67 Weather Rating, Environmental IK10 Impact Rating NEMA 4X Enclosure Rating Horizontal Angle of View 63.7° - 1.9° 63.7° - 1.9° _ _ 4.3 mm to 129 Vertical Angle of View $38.5^{\circ} - 1.1^{\circ}$ $38.5^{\circ} - 1.1^{\circ}$ _ _ mm, F/1.6 - F/4.7, autofocus Minimum Illumination 0.1 lux (F/1.6) / 0.03 lux (F/1.6) 0.1 lux (F/1.6) / 0.03 lux (F/1.6) _ (color / monochrome) Horizontal Angle of View 69.7° - 2.2° 69.7° - 2.2° _ 4.4 mm to 88 mm, Vertical Angle of View _ $42.8^\circ - 1.3^\circ$ _ $42.8^\circ - 1.3^\circ$ F/2.0 - F/3.8 Minimum Illumination

0.3 lux (F/2.0) / 0.09 lux (F/2.0)



(color / monochrome)

SPECIFICATIONS

	Next-Generation Video Analytics ¹	•	Unusual Activity Detection
	Avigilon Appearance Search Technology¹		Facial Recognition Technology
	Wide Dynamic Range Support	Ŷ	Compliant with ONVIF Profile S, T and G
FIPS 140-2	FIPS-Compliant Cryptography Available ²	ł₩ķ	H.264 & H.265 HDSM SmartCodec Technology, Motion JPEG
	No Face Mask Detection & Occupancy Counting		
LEAI Mof		2 MP	4 MP / 8 MP

AUDIO, POWER & STORAGE

_

Audio Compression Method	Opus, G.711
Audio Input/Output	Line level input/output
External I/O Terminals	2 alarm in, 2 alarm out
External Power Source	24 VDC ±10%; 24 VAC rms ±10%, 50 or 60 Hz
PoE Power Source	60 W PoE: IEEE 802.3bt Class 6 PoE++, 60 W Cisco UPoE, Microsemi 60 W or higher midspans
	30 W PoE: IEEE 802.3bt, 802.3at Class 4 PoE+
Onboard Storage	2 × microSD/microSDHC/microSDXC slot – video speed class required. Class V10 or better recommended.

1 At home position only.

² Additional license required — see page 25.

Part number varies based on camera resolution ().

0.3 lux (F/2.0) / 0.09 lux (F/2.0)

H5A IR PTZ CAMERA

See up to 300 meters in complete darkness with this high-performing camera. Never miss a moment at large outdoor sites with its 360-degree views and ability to look up 20 degrees above the horizon.



SPECIFICATIONS

IR Illumination Range

MODEL NAME	2 MP H5A IR PTZ	4 MP H5A IR PTZ	8 MP H5A IR PTZ
PART NUMBER	2.0C-H5A-IRPTZ-DP40-WP	4.0C-H5A-IRPTZ-DP36-WP	8.0C-H5A-IRPTZ-DP36-WP
Resolution	2 MP	4 MP	8 MP
Image Sensor	1/2.8" Progressive Scan CMOS	1/2.5" Type "Exmo	r R" CMOS Sensor
Max. Dynamic Range	120 dB	100	dB
Max. Image Rate	60 fps	30	fps
Environmental NEMA TS2, Type 4X, IK10, IP66, 67 and 68			
Operating Temperature	-40 °C to + 60 °C (-40 °F to 140 °F)		
LENS			
Lens	4.25 to 170 mm, F/1.6 – F/4.95, autofocus	4.4 to 88 mm	, F/2.0 - F/3.8
Horizional Angle of View	63.7 ° – 1.9 °	69.7 °	– 2.2 °
Zoom	40x (with image stabilization off), 30x (with image stabilization on)	36x (with image 30x (with image	stabilization off), stabilization on)
Minimum Illumination	0.3 lux (F/2.0) in color mode;	0.3 lux (F/2.0) in color mode;	

0.02 lux (F/2.0) in monochrome

300 m

KEY FEATURES 20° Above the Horizon Automated IR - (R) Illumination Look Up Unusual Activity **Next-Generation** 1 Video Analytics Detection FIPS-Compliant FIPS Compliant with Q С ONVIF Profile S, T and G Cryptography Available H.264 & H.265 HDSM Wide Dynamic SmartCodec Technology, **X**Mk Range Support Motion JPEG **LEARN MORE**

AUDIO, POWER & STORAGE

Audio Input/Output	Line level input and output
External I/O Terminals	2 Alarm In, 2 Relay Out
External Power Source	24 VDC ±10%; 24 VAC rms ±10%, 50 or 60 Hz
PoE Power Source ²	IEEE 802.3bt compliant Class 8 (90W) PoE: Phihong POE90U- 1BT6-A-RC (Avigilon part number POE-INJ-BT-90W-NA)
Onboard Storage	MicroSD/microSDHC/microSDXC slot – video speed class card required. Class V10 or better recommended.

0.09 lux (F/2.0) in monochrome

150 m

¹Additional license required — see page 25.

² High power PoE is only guaranteed with the IEEE 802.3bt compliant Phihong POE90U-1BT. Contact Avigilon sales or Avigilon technical support for more information.



H5A RUGGED PTZ CAMERA

MSRP FROM \$8,500

No matter how hard conditions get, this reliable and durable camera can withstand the most severe weather conditions, extreme impact and wind speeds up to 143 mph (230 kph).



SPECIFICATIONS

MODEL NAME	2 MP H5A RUGGED PTZ	4 MP H5A RUGGED PTZ	8 MP H5A RUGGED PTZ
PART NUMBER	2.0C-H5A-RGDPTZ-DP36	4.0C-H5A-RGDPTZ-DP36	8.0C-H5A-RGDPTZ-DP36
Resolution	2 MP	4 MP	8 MP
Image Sensor (progressive scan CMOS)	1/2.8" Progressive Scan CMOS	1/2.5" Type "Exmor R	' CMOS Sensor
Max. Dynamic Range	120+ dB	100 dB	
Max. Image Rate	Up to 60 fps	Up to 30 fps	
Environmental	Type 4X/6P; MIL-STD-167-1A and 810G; IK10; IP66, 67 and 68; NEMA TS2		MA TS2
IFNE			
LENS			
Lens	4.3 to 129 mm, F/1.6 - F/4.7, autofocus	4.4 to 88 mm, F/	2.0 - F/3.8
Anale of View	Horizontal: 63.7° - 1.9° Horizontal: 69.7° - 2.2°		7° - 2.2°

Angle of View	Vertical: $38.5^{\circ} - 1.1^{\circ}$	Vertical: 42.8° – 1.3°	
Zoom		36x1	
Minimum Illumination	0.1 lux (F/1.6) in color mode; 0.03 lux (F/1.6) in monochrome mode	0.3 lux (F/2.0) in color mode; 0.09 lux (F/2.0) in monochrome	

IR & WHITE LIGHT ILLUMINATION – OPTIONAL			
AVUEI8AA: IR Illuminator, 850 nm	Up to 100 m (328 ft)	Up to 30 m (98 ft)	
AVUEI8AAP: Long Distance IR Illuminator, 850 nm	Up to 200 m (656 ft)	Up to 75 m (246 ft)	
AVUEI9AA: IR Illuminator, 940 nm	Up to 75 m (246 ft)	Up to 20 m (66 ft)	
AVUEIWAA: White Light Illuminator	Up to 150 m (492 ft)	Up to 50 m (164 ft)	
AVUEIWAAP: Long Distance White Light Illuminator	Up to 200 m (656 ft)	Up to 100 m (328 ft)	

KEY FEATURES



AUDIO, POWER & STORAGE

Audio Input/Output	None
External I/O Terminals	2 Alarm In, 2 Alarm Out
External Power Source	24 VDC $\pm 10\%$ or 24 VAC rms $\pm 10\%$, 50 or 60 Hz
PoE Power Source ⁴	90 W PoE: Phihong POE90U-1BT6-A-RC (Avigilon part number POE-INJ-BT-90W-NA)
Onboard Storage	MicroSD/microSDHC/microSDXC slot – video speed class card required. Class V10 or better recommended.

¹ 36x zoom is achieved with Image Stabilization off. Image Stabilization set to on will provide 30x zoom ² Analytics and AI capabilities are based on the home position only.

³ Additional license required — see page 25.

⁴ High power PoE is only guaranteed with the Phihong POE90U-1BT6-A-RC (Avigilon part number POE-INJ-BT-90W-NA). Contact Avigilon Sales or Technical Support for more information.

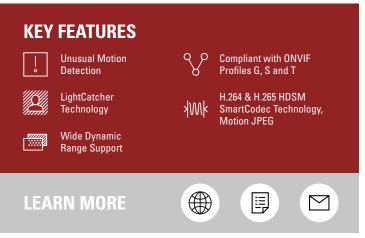
H5SL CAMERAS

MSRP FROM \$531

Features wide and long-range lens variants that are available in a variety of resolutions to provide you with a simple, flexible and cost-effective security solution.

SPECIFICATIONS		E	0			Í	ð.				ð.	
MODEL NAME		H5SL BULLET H5SL DOME (OUTDOOR)			H5SL DOME (INDOOR)							
PART NUMBER			– R C-H5SL-D01		R C-H5SL-D1							
WITH OPTIONAL IR ILLUMINATORS		RC-H5S	L-BO L -IR	0 🕒-IR 🔒 🔒 🚯 🚯 🚯 🚯 🚯			R C-H5SL-D1-IR					
Resolution per Sensor (MP) 🚯	13	2.0	3.0	5.0	13	2.0	3.0	5.0	13	2.0	3.0	5.0
Image Sensor (progressive scan CMOS)						1/2	2.8″					
Max. Dynamic Range						120) dB					
Max. Image Rate		30 fps		25 fps		30	fps			30 fps		25 fps
Max. IR Illumination Distance	70 m (230 ft) ¹ 30 m (100 ft) ¹											
Environmental	IK10 impact rating, IP66 and IP67 weather rating											

LENS OPTI	LENS OPTIONS () (REMOTE ZOOM AND FOCUS)					
3–9 mr	Max. Angle of View ³		_	35° – 90°	-	
• 5–9 m F1.4	Minimum Illumination (color / monochrome)		-	0 lux ²	_	
3.1-8.4	Max. Angle of View ³ mm,	35° – 90°	35° – 90°	-	35° - 90°	
1 F1.6	Minimum Illumination (color / monochrome)		0 lux ²			
9.5-31	Max. Angle of View ³ mm,	- 10° - 32° 9.5° - 30°	-	_		
2 F1.4	Minimum Illumination (color / monochrome)	– O lux²		-		



AUDIO, POWER & STORAGE

Audio Compression Method	Opus, G.711 PCM 8 kHz
Audio Input/Output	Line level input/output
External I/O Terminals	Alarm in, alarm out
PoE Power Source	IEEE802.3af Class3 compliant
Onboard Storage	microSD/microSDHC/microSDXC slot – video speed class required. Class V10 or better recommended.

¹ Varies based on camera settings and lens option — refer to datasheet.

² With optional IR.

³ Based on aspect ratio — refer to datasheet.

Part number varies based on camera resolution () and lens option number ().

H5M CAMERAS

Small and mighty, the H5M camera can handle tough environmental conditions while offering advanced AI technology for faster response times and simple installation.

SPECIFICATIONS

PART NUMBE	R	R.OC-H5M-D01-IR				
Resolution (MP) 🚯	MP	6 MP			
Image Sensor (progressive scan CMOS)	1/2.8″				
Max. Dynamic I	Range (dual exposure)	110 dB				
Max. Image Ra	te	30 fps	24 fps			
Max. IR Illumin	ation Distance (at 0 lux)	15 m (50 ft)				
Environmental		-30 °C to +55 °C (-22 °F to 131 °F)				
LENS						
2.8mm, F1.2,	Angle of View	(16:9) 112° (5:4) 72° (4:3) 82°	(5:4) 103° (4:3) 104°			





External I/O Terminals	None
PoE Power Source	IEEE802.3af Class 0 compliant
Onboard Storage	None

Part number varies based on camera resolution (B)

MSRP FROM \$590



H5M



H4 MULTISENSOR CAMERAS

MSRP FROM \$2,443

Combines self-learning video analytics with exceptional coverage, featuring three or four individually-adjustable camera sensors that can be positioned to monitor virtually any area.

SPECIFICATIONS		aviGiLon			avioiLon		
MODEL NAME		3-SENSOR			4-SENSOR		
PART NUMBER ¹		R C-H4A-3MH- C			B C-H4A-4MH- C		
Resolution 🚯 (total / per sensor)	9 MP / 3 MP	15 MP / 5 MP	24 MP / 8 MP	12 MP / 3 MP	20 MP / 5 MP	32 MP / 8 MP	
Image Sensor (progressive scan CMOS)	1/	/2.8″	1/2.5″	1/	2.8″	1/2.5″	
Max. Dynamic Range		100 dB					
Max. Image Rate ²	30 fps	20 fps	15 fps	20 fps	15 fps	10 fps	
Max. IR Illumination Distance (at 0 lux)	30 m (98 ft)						
Environmental		IP66 weather rating, IK10 impact rating. Surface Mount and Pendant only.					

LENS OPTIONS (Remote Zoom and Focus)

2.8 mm,	Total Coverage 🕒	270 °	-	360 °	_
F1.2	Minimum Illumination (color / monochrome)	0.025 lux / 0.005 lux ⁴	-	0.025 lux / 0.005 lux	-
4 mm, F1.6	Total Coverage 🕑	(180°		-	
	Minimum Illumination (color / monochrome)	0.05 lux / 0.010 lux ⁴		_	
4 mm,	Total Coverage 🕑	-	270 °	_	360 °
F1.8	Minimum Illumination (color / monochrome)	-	0.2 lux / 0.04 lux ⁴	_	0.2 lux / 0.04 lux ⁴
5.2 mm,	Total Coverage 🕒	-	180°	_	
F1.8	Minimum Illumination (color / monochrome)	-	0.2 lux / 0.04 lux ⁴	_	

KEY FEATURES

LEARN MORE





 \sim

AUDIO, POWER & STORAGE

Audio Compression Method	G.711 PCM 8 kHz
Audio Input/Output	Line level input/output
External I/O Terminals	Alarm in, alarm out
External Power Source	24 VDC \pm 10%; 24 VAC rms \pm 10%, 50 or 60Hz
PoE Power Source	With IR: 51W PoE++ Without IR: 25.5W PoE+, IEEE 802.3at Type 2 PoE Plus
Onboard Storage	MicroSD/microSDHC/microSDXC slot (class 10/UHS-1 or better recommended)
	1

¹This is the part number for the camera module only. Please see accessories page for mounting adapters. ²Using High Frame Rate Mode. Image rate is affected by analytics settings — refer to camera datasheet. ³Compatible with matching Avigilon 60W Injector.

⁴ O lux with optional IR illuminator.

⁵ Additional license required — see page 25.

Part number varies based on camera resolution () and coverage ().

H4 THERMAL CAMERAS

SPECIFICATIONS

MSRP FROM \$5,458

Combines patented self-learning video analytics with thermal technology to provide you with long-range perimeter protection, even under the most challenging conditions.

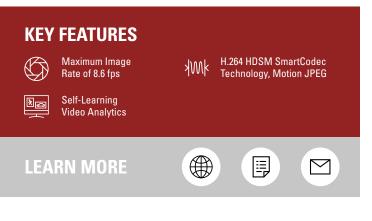


ൎ



MODEL NAME		H4 THERMAL QVGA			RMAL QVGA H4 THERMAL VGA		
PART NUMBER	320S-H4A-THC- B050	320S-H4A-THC- B024	320S-H4A-THC- B012	640S-H4A-THC- B050	640S-H4A-THC- B024	640S-H4A-THC- B012 ¹	
Resolution		320x256 ²		640x512 ³			
Sensitivity		NETD <60mK					
Image Sensor		Uncooled VOx Microbolometer					
Dynamic Range		-40 °C to 225 °C (-40 °F to 437 °F)4					
Operating Temperature Range		-40 °C to +65 °C (-40 °F to 149 °F)					
Environmental	IP66 weather rating, IK10 impact rating IP66 an			IP66 and I	P67 weather rating, IK10 ir	npact rating⁵	
ONVIF Compliance		Profiles G, S and T			Profiles G and S		
ONVIF Compliance		0. 1 0			Profiles G and S		

LENS OPTIONS	S						
4.3 mm, F1.0, Athermalized	Angle of View	45.9°	_	_	_	_	_
	Classified Object Detection Range	Human: 68 m (224 ft) Vehicle: 80 m (263 ft) ⁶	_	_	_	_	_
9.1 mm, F1.0, Athermalized	Angle of View	_	21.6°	_	_	_	_
	Classified Object Detection Range	_	Human: 150 m (493 ft) Vehicle: 160 m (525 ft) ⁶	_	-	_	-
8.7 mm, F1.0,	Angle of View	_	_	_	50.7°	_	_
Athermalized	Classified Object Detection Range	_	_	_	Human: 120 m (394 ft) Vehicle: 142 m (466 ft) ⁶	_	-
18.0 mm, F1.0,	Angle of View	_	_	10.8°	_	24.3°	_
Athermalized	Classified Object Detection Range	-	_	Human: 220 m (722 ft) Vehicle: 225 m (739 ft) ⁶	_	Human: 210 m (689 ft) Vehicle: 225 m (739 ft) ⁶	-
36.0 mm E1.0	Angle of View	_	_	_	_	_	12.2°
36.0 mm, F1.0, - Athermalized	Classified Object Detection Range	_	_	_	_	_	Human: 310 m (1017 ft) Vehicle: 319 m (1047 ft) ⁶



AUDIO, POWER & STORAGE

Audio Compression Method	G.711 PCM 8 kHz
Audio Input/Output	Line level input/output
External I/O Terminals	Alarm in, alarm out
External Power Source	VDC: 12 V, VAC: 24 V
PoE Power Source	IEEE802.3af Class 3 compliant
Onboard Storage	SD/SDHC/SDXC slot (minimum class 4, class 6 or better recommended)
 Image shows this model. Can be scaled up to 640x512. Can be scaled down to 320x256. 	 ⁴ May vary based on operating temperature. ⁵ Enclosure only. ⁶ Detection ranges may vary in different weather conditions.

H4 ELEVATED TEMPERATURE DETECTION (ETD) SOLUTION

Provides a low friction, contactless alternative to traditional screening methods and enables high-throughput pre-screening of people to detect indications of elevated body temperature.

SPECIFICATIONS



MODEL NAME	H4 ELEVATED TEMPERATURE DETECTION SOLUTION
PART NUMBER	H4A-ETD-KIT
Image Sensor	640x512
Accuracy	± 0.5 °C (± 0.9 °F) for ambient temperature 18–25 °C (65–77 °F)
Sensitivity	NETD <60mK
Pixel Pitch	12 µm
Spectral Range	8 µm to 14 µm
Operating Temperature	18 to 25 °C (65 to 77 °F)
Aspect Ratio	5:4
Angle of View (H x V)	50.7° x 40.4°
Imaging Rate	8.6 fps
Lens	8.7 mm, F1.0, Athermalized
Environmental	IK10 Impact Rating ¹

KEY FEATURES

l	()	
L	\leq	-	

Face Detection Temperature Overlay on



Detected Face Elevated



 \leq)

Audio Capabilities

Temperature Alerts

LEARN MORE



Auto Detection of Inner

H.264 HDSM SmartCodec

Canthus Region

 $(\bigcirc$

KIT INCLUDES

Bullet camera	
Blackbody	
Tripods	
Tilt Adapters	

¹ Enclosure only

Only available in the United States, European Union and the United Kingdom.

H4 VIDEO INTERCOM

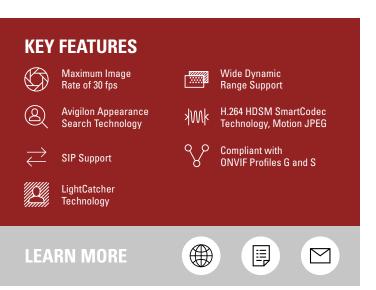
Integrates a fisheye camera with a high-performance intercom, featuring echo-canceling and noise reduction technologies, for clear two-way communication.

Minimum Illumination

SPECIFICATIONS

MODEL NAME		H4 VIDEO INTERCOM
PART NUMBER		3.0C-H4VI-R01-IR
Resolution		3 MP
Image Sensor (progressive scan CMOS)		1/2.8″
Max. Dynamic Range		120 dB
Max. IR Illumination Distance (at 0 lux)		5 m (15 ft)
Environmental		IP66 weather rating, IK10 impact rating ¹
LENS		
Fisheye, 1.83 mm, F2.4, IR Corrected	Angle of View	170°
FISHEYE, 1.83 MM, FZ.4, IR COFFECTED	MC 1 UL 1 II	

ൎ



AUDIO, POWER & STORAGE

Audio Compression Method	Opus, G.711
Audio Input/Output	Built-in microphone with hardware disable / built-in speaker
External I/O Terminals	1 alarm in, 2 alarm out, 1 tamper out
External Power Source	VDC: 12V
PoE Power Source	IEEE802.3af Class 3 compliant
Onboard Storage	microSD/microSDHC/microSDXC slot

0 lux

¹ IK08 Impact Rating on bubble.



MSRP FROM \$1,697

HALO SMART SENSOR

MSRP FROM \$2,226

The HALO Smart Sensor (HALO), by IPVideo Corporation, is a real-time vape detector and security device that helps to detect potentially critical events in privacy concern areas that involve environmental changes, air quality changes (by particulate matter).

ൎ



SPECIFICATIONS

MODEL NAME	NAME HALO SMART SENSOR	
PART NUMBER		HALO-V2.00C
Dimensions	Sensor	119mm x 62mm; 4.7" x 2.44"
DIMENSIONS	With Mounting Plate	146mm x 78mm; 5.75" x 3.08"
Weight		0.365 kgs; 0.8 lbs
Opertating Temperature		Min: 0C (32F), Max: 50C (122F)
Power		PoE (IEEE 802.3af Class 3 Compliance) 9W
Relays / Outputs		2, Normally Open or Closed, 48VDC at 1 amp
Alarm Triggers		Vape, Vape THC, Aggression, Air Quality Index (AQI), Gunshot, Spoken Key Word, Tamper, Particulates, Carbon Dioxide Equivalents, Total Volatile Organic Compounds, Carbon Monoxide, Amnonia, Temperature/Humidity, Light Level, Sound Levels
USB Port		USB 2.0
Ethernet Port		Ethernet (RJ45) for Tablet





Enables Avigilon cameras to be deployed at sites requiring FIPS-compliant cryptography. Configure FIPS compliant (FIPS 140-2 Level 1 and 3) cryptography mode for supported Avigilon cameras to encrypt data-in-flight to Avigilon FIPS Series Network Video Recorders (NVR).

OPTIONAL FIPS LICENSE AVA	ILABILITY	FIPS 140-2	FIPS 140-2	
FIPS LEVEL PART NUMBER		FIPS LEVEL 1 ENCRYPTION CAM-FIPS	FIPS LEVEL 3 ENCRYPTION CAM-FIPS-CRYPTR-L3 CRYPTR microSD cards enable hardware-based, tamper-proof	INTEGRATED TPM An integrated TPM holds the camera's identity securely
DESCRIPTION		Camera license to enable FIPS Level 1 cryptographic mode on H5A camera	protection of encryption keys and certificates for FIPS Level 3 cryptography on all Avigilon H5A Cameras equipped with micro SD card slots.	in a tamper-proof electronic enclosure, preventing even the most determined attacker from impersonating the device.
		MSRP from \$14 ¹	MSRP from \$187 ²	
GYIDILON	H6 Mini Dome Cameras	\checkmark	\checkmark	
	H5 Pro Cameras	\checkmark	\checkmark	
avisiton	H5A Cameras	\checkmark	\checkmark	
	H5A Fisheye Cameras	\checkmark	\checkmark	
	H5A Corner Cameras	\checkmark	\checkmark	
aviolition	H5A Dual Head Cameras	\checkmark	\checkmark	
	H5A Modular Cameras	\checkmark	\checkmark	
	H5A-PTZ Cameras	\checkmark	\checkmark	
	H5A IR PTZ Cameras	\checkmark	\checkmark	\checkmark
	H5A Rugged PTZ Cameras	\checkmark	\checkmark	
avidiLon *****	H4 Multisensor Cameras	\checkmark		

¹ Based on CAM-FIPS (camera license) to enable FIPS Level 1 cryptographic mode on H5A cameras.

² Based on CAM-FIPS-CRYPTR-L3 (MSI CRYPTR SD) with camera license to enable FIPS Level 3 cryptographic mode on H5A cameras.

ACCESSORIES

H6 MINI DOME CAMERA

DESCRIPTION	PART NUMBER
Pack of 5 black surface mount bezels	H6M-BZL1-BL
Pack of 5 grey surface mount bezels	H6M-BZL1-GRY
Grey in-ceiling mount adapter	H6M-MT-DCIL1
Black in-ceiling mount adapter	H6M-MT-DCIL1-BL
Grey pendant mount adapter	H6M-MT-NPTA1
Black pendant mount adapter	H6M-MT-NPTA1-BL

ൎ

H5 PRO CAMERAS

ТҮРЕ	PART NUMBER
IP66-rated large housing w/ heater and wall arm	ES-HD-HWS-LG
Large housing w/ cooling fan and wall arm	ES-HD-CWS-LG
IP66-rated extra large housing w/ heater. Wall arm sold separately.	ES-HD-HS-XL

H5 PRO CAMERA LENS OPTIONS

DESCRIPTION	PART NUMBER
Sigma 28mm f/1.4	LEF2814SI
Sigma 30mm f/1.4	LEFS3014SI
Tamron 35mm f/1.4	LEF3514TA
Canon 40mm f/2.8	LEF4028CA
Sigma 50mm f/1.4	LEF5014SI
Canon 16-35mm f/2.8	LEF163528CA2
Sigma 18-35mm f/1.8	LEFS183518SI
Tamron 24-70mm f/2.8 VC	LEF247028TA2
Tamron 70-200mm f/2.8 VC	LEF7020028TA
Tamron 150-600mm f/5-6.3 VC	LEF1506005TA

H5A DOME CAMERAS

туре	PART NUMBER
	H4A-DD-CLER1
	H4A-DC-CLER1
Clear dome bubble	H4A-DO-CLER1
	H4A-DP-CLER1
	H4A-DD-CLER1-BL*
	H4A-DC-CLER1-BL*
	H4A-DD-SMOK1
	H4A-DC-SMOK1
Smoke dome bubble	H4A-DO-SMOK1
	H4A-DP-SMOK1
	H4A-DD-SMOK1-BL*

Metal ceiling panel	H4A-DC-CPNL1
Indoor dome camera sidewall knockout plug, pack of 5	H4A-DD-SDWL1
Pendant NPT mount	H4A-MT-NPTA1
Pendant wall arm mount	H4A-MT-WALL1
Corner mount adapter	H4-MT-CRNR1
Pole mount adapter	H4-MT-POLE1
PoE injector	POE-INJ2-STD
USB WiFi adapter	H4-AC-WIFI1-NA
	H4-AC-WIFI2-EU

H5A BULLET & H4 THERMAL CAMERAS

ТҮРЕ	PART NUMBER
Junction box	H4-B0-JB0X1
Corner mount adapter	H4-MT-CRNR1
Pole mount adapter	H4-MT-POLE1
PoE injector	POE-INJ2-STD
USB WiFi adapter	H4-AC-WIFI2-NA
USD Will adapter	H4-AC-WIFI2-EU

H5A BOX CAMERAS

ТҮРЕ	PART NUMBER
Small Format Enclosure	ES-HD-HWS-SM
Standard Format Enclosure	ES-HD-HWS
Standard Format Enclosure for cameras with vented cooler	ES-HD-CWS
Optional PoE+ power module ¹	ES-HD-IPM
Large pole mount for pole diameter 210mm (8.2 in) to 225mm (8.85 in)	ES-HD-MNT-POLE-LG
Medium pole mount for pole diameter 80mm (3 in) to 150mm (5.9 in)	ES-HD-MNT-POLE-MD
Ceiling arm mount ²	ES-HD-MNT-ARM

¹ Compatible with ES-HD-HWS, ES-HD-CWS, ES-HD-HWS-LG, ES-HD-CWS-LG. ² Compatible with ES-HD-HWS-SM, ES-HD-HWS, ES-HD-CWS-LG.

H5A FISHEYE CAMERAS

ТҮРЕ	PART NUMBER
NPT adapter for the H5A Fisheye surface mount camera	H5A-FE-MT-NPTA1
Pendant wall mount, compatible with H5A-FE-MT-NPTA1	CM-MT-WALL1
Aluminum corner mounting bracket, compatible with CM-MT-WALL1	H4-MT-CRNR1
Package of 3 dome replacement parts for H5A Fisheye surface mount camera	H5A-FE-DD-CLER1
Metal ceiling panel to reinforce the existing ceiling tile in suspended ceiling installations for H5A Fisheye in-ceiling mount camera	H5A-FE-DC-CPNL1

ACCESSORIES

H5A CORNER CAMERAS

DESCRIPTION	PART NUMBER
USB Wi-Fi adapter	H4-AC-WIFI2-NA / H4-AC-WIFI2-EU
3.5 mm jack with 1.8 m fly wire	CM-AC-AVI01

H5A DUAL HEAD CAMERA

ТУРЕ	PART NUMBER
Replacement Dome Cover	H5DH-DO-CLER1
Optional Junction Box Mounting Adapter	H5DH-DO-JBOX1
Optional Pendant NPT Mounting Adapter	H5DH-MT-NPTA1
Pendant Wall Mount Arm	CM-MT-WALL1
Corner Mounting Bracket	H4-MT-CRNR1
Pole Mounting Bracket	H4-MT-POLE1
PoE injector	POE-INJ2-STD
USB WiFi adapter	H4-AC-WIFI2-NA
	H4-AC-WIFI2-EU

H5A MODULAR CAMERA

ТҮРЕ	PART NUMBER
2 m (6 ft) HD BNC Cable for H5A Modular Camera Imager	CBL2M-1001
5 m (16 ft) HD BNC Cable for H5A Modular Camera Imager	CBL5M-1001
Din rail mount for H5A Modular Camera Main Unit	BRKTMD-1001
Replacement L Bracket for H5A Modular Micro Bullet Imager	BRKTMD-1011
Replacement Flat Bracket for H5A Modular Right Angle Imager	BRKTMD-1021
Replacement Trim Ring Bracket for H5A Modular Micro Bullet Imager	BRKTMD-1031

H5A PTZ CAMERA

ТУРЕ	PART NUMBER
NPT Pendant Adapter	IRPTZ-MNT-NPTA1
Wall Arm Mount	IRPTZ-MNT-WALL1
Pole Mounting Bracket	H4-MT-POLE1
Corner Mounting Bracket	H4-MT-CRNR1
Metal Ceiling Panel for In-Ceiling Installation	PTZMH-DC-CPNL1
Clear Bubble Assembly - Replacement	PTZH5A-CLER1
Smoked Bubble Assembly - Replacement	PTZH5A-SMOK1
Gigabit 802.3bt 60W PoE Injector, single port.	POE-INJ-BT-60W-NA
30W PoE+ Injector. Injector operational temperature range is -20°C (-4°F) to 40°C (104°F). NA/EU/UK/AU options available.	POE-INJ2-PLUS-NA
H4 In-Ceiling PTZ audio retrofit kit	PTZ-ACCS-IC-RETRO
Cable gland nut kit, pack of 10	H5PTZ-ACCS-CABL1

H5A IR PTZ CAMERA

ġ

ТҮРЕ	PART NUMBER
NPT Pendant Adapter	IRPTZ-MNT-NPTA1
Wall Arm Mount	IRPTZ-MNT-WALL1
Pole Mounting Bracket	H4-MT-POLE1
Corner Mounting Bracket	H4-MT-CRNR1
Gigabit 802.3bt 60 W PoE Injector, single port	POE-INJ-BT-60W-NA
Gigabit 802.3bt 90 W PoE Injector, single port	POE-INJ-BT-90W-NA
Cable gland nut kit, pack of 10	H5PTZ-ACC-CABL1

H5A RUGGED PTZ CAMERA

ТҮРЕ	PART NUMBER
Gigabit 802.3bt 90W PoE Injector, single port	POE-INJ-BT-90W-NA
IR illuminator, 850 nm	AVUEI8AA
Long distance IR illuminator, 850 nm	AVUEI8AAP
IR illuminator, 940nm	AVUEI9AA
White light illuminator	AVUEIWAA
Long distance white light illuminator	AVUEIWAAP
Wall arm mount	AVUEBWAA
Parapet mounting bracket, internal cable channel	AVUEBPOAA
Parapet mounting bracket with quick connectors, RJ45 (Ethernet & PoE) and 4 poles with screw terminal (power & I/O) $$	AVUEBP4AA
Parapet mounting bracket with quick connectors, RJ45 (Ethernet & PoE) and 7 poles to weld (power & I/O)	AVUEBP7AA
Pole mount adapter, stainless steel AISI 316L, compatible with wall arm mount	AVUEAP
Corner mount adapter, stainless steel AISI 316L, compatible with wall arm mount	AVUEAC
Parapet plate mount adapter, stainless steel AISI 316L, compatible with parapet mounting brackets	AVUEAW
Washer pump, 5 L water tank, pump up to 5m (16.4 ft), 230VAC / 24VAC / 120VAC input	AVWASPT0V5L5M00
Washer pump, 23 L water tank, pump up to 11m (36 ft), 230VAC / 24VAC / 120VAC input	AVWASPT0V23L11M00
Washer pump, 23 L water tank, pump up to 30m (98 ft), 230VAC input	AVWASPT1V23L30M00
Washer pump, 23 L water tank, pump up to 30m (98 ft), 120VAC input	AVWASPT3V23L30M00
Communication box with power supply and switch, 220-230VAC, polycarbonate	AVCOMB100A
Communication box with power supply and switch, 24VAC, polycarbonate	AVCOMB200A
Communication box with power supply and switch, 120-127VAC, polycarbonate	AVCOMB300A
Surge protector for the Ethernet line	AVSURGEPR
Spare wiper blade	AVOUEWIPER
Camera maintenance kit (includes 1 x power connector, 1 x I/O connector, 1 x safety chain coupling plate, 2 x M16 cable glands, 1 x M20 cable gland, 1 x reduction gasket for M20 cable gland, 1 x reduction gasket for M16 cable gland, 1 x base gasket, 1 x Allen wrench, 1 x 2.5A fuse) connector, 1 x safety chain coupling plate, 2 x M16 cable glands, 1 x M20 cable gland, 1 x reduction gasket for M16 cable gland, 1 x reduction gasket for M16 cable gland, 1 x base gasket, 1 x Allen wrench, 1 x 2.5A fuse)	AVOUEMAN

ACCESSORIES

H5M CAMERA

ТҮРЕ	PART NUMBER
In-ceiling mount	H5M-MT-DCIL1
Package of 4 camera shroud replacement parts	H5M-D0-BZL1

(ja)

-- 0

H4 MULTISENSOR CAMERA

ТҮРЕ	PART NUMBER
	H4AMH-AD-PEND1
Pendant wall mount	H4AMH-D0-C0VR1 or H4AMH-D0-C0VR1-SM0KE
(Order one of each of)	IRPTZ-MNT-WALL1
	Optional, H4AMH-AD-IRIL1
	H4AMH-AD-PEND1
NPT mount	H4AMH-D0-C0VR1 or H4AMH-D0-C0VR1-SM0KE
(Order one of each of)	IRPTZ-MNT-NPTA1
	Optional, H4AMH-AD-IRIL1
	H4AMH-AD-CEIL1
In-ceiling mount (Order one of each of)	H4AMH-DC-COVR1 or H4AMH-DC-COVR1-SMOKE
(,	Optional, H4AMH-DC-CPNL1 if ceiling panel needed
	H4AMH-AD-DOME1
Surface mount (Order one of each of)	H4AMH-D0-C0VR1 or H4AMH-D0-C0VR1-SM0KE
(,	Optional, H4AMH-AD-IRIL1
	9C-H4A-3MH-270
	9C-H4A-3MH-180
	15C-H4A-3MH-270
	15C-H4A-3MH-180
Camera modules	24C-H4A-3MH-270
	24C-H4A-3MH-180
	12C-H4A-4MH-360
	20C-H4A-4MH-360
	32C-H4A-4MH-360
Pole mount adapter	H4-MT-POLE1
Corner mount adapter	H4-MT-CRNR1
	ES-PS-S4
Optional injectors	ES-PS-MNT-POLE1
and switches	POE-INJ2-60W
	POE-INJ2-PLUS

H4SL & H5SL DOME CAMERAS


ТҮРЕ	PART NUMBER
In-ceiling mount	H4SL-MT-DCIL1
NPT adapter	H4SL-MT-NPTA1
Pendant wall arm	CM-MT-WALL1
USB WiFi adapter	H4-AC-WIFI2-NA
	H4-AC-WIFI2-EU
Corner amount adapter	H4-MT-CRNR1
Pole mount adapter	H4-MT-POLE1
Junction box	H4-B0-JB0X1
PoE injector	POE-INJ2-STD

H4 LPC CAMERA

ТҮРЕ	PART NUMBER
Pedestal and ceiling mount	ES-HD-MNT-PAR
Large pole mount	ES-HD-MNT-POLE-LG
Medium pole mount	ES-HD-MNT-POLE-MD
Small pole mount	ES-HD-MNT-POLE-SM
Wall reinforcing plate	ES-HD-MNT-PLATE
Corner mount adapter	ES-HD-MNT-CORNER

H4 VIDEO INTERCOM

ТҮРЕ	PART NUMBER
Surface mount adapter	H4VI-MT-SURF1
Safety relay	H4VI-AC-RELY1
PoE injector	POE-INJ2-STD



 0
 0
 0

VIDEO INFRASTRUCTURE

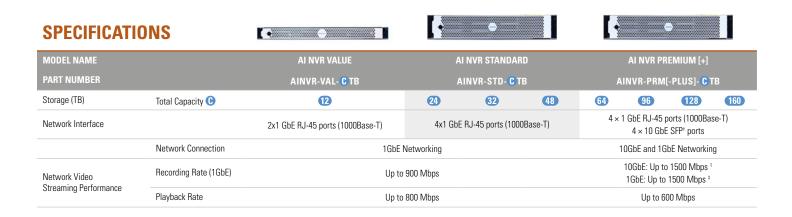
Whether you need a couple of cameras to monitor a storefront or thousands of cameras to secure a large campus, using a complete Avigilon solution helps take the risk out of deployment and maintenance. Avigilon Network Video Recorders (NVRs) and appliances are pre-configured for enhanced system performance and to save you time during deployment.



AI NVR

MSRP FROM \$9,400

The Artificial Intelligence (AI) Network Video Recorder (NVR) is first of its kind to offer a cloud-ready appliance that consists of a purpose-built security-hardened OS with built-in server-side analytics that unlocks Avigilon's advanced AI capabilities on any connected video stream.



CAMERA & ANALYTICS SUPPORT

	AVIGILON ANALY	TICS CAMERAS ¹	NON-ANALYTIC CAMERAS ¹ NUMBER OF LPR					LPR LANE	PR LANES ²		
MODEL	FACIAL APPEARANCE RECOGNITION		CLASSIFIED OBJECT	OBJECI	CLASSIFIED OBJECT DETECTION +	DEFAULT MODE			PERFORMANCE MODE⁵		
		^R + APPEARANCE ^{OR} SEARCH⁴		ON OR DETECTION + OR	OR APPEARANCE SEARCH + FACIAL RECOGNITION ⁴	10 FPS <48 KM/H	20 FPS <100 Km/H	30 FPS <150 KM/H	10 FPS <48 KM/H	20 FPS <100 KM/H	30 FPS <150 KM/H
AI NVR Premium +	200	100	55	55	50	12	6	4	53	26	17
AI NVR Premium	200	100	30	30	27	8	4	2	28	14	9
AI NVR Standard + Performance Kit ⁵	200	100	25	25	23	7	3	2	29	14	9
AI NVR Standard	200	100	12	12	11	5	2	1	15	7	5
AI NVR Value	200	50	6	6	5	4	2	1	8	4	2

KEY FEATURES



Object Detection



Avigilon Appearance



Search Technology License Plate

ce No Fa / & Occ

()

LEARN MORE



圓

 \sim

Technology

Facial Recognition

recording throughput.
[†] Requires the use of multiple 1GbE ports, either in a team using LACP/ALB mode or using multiple VI ANs.

⁺ The maximum playback throughput for Premium and Premium+ can be increased by reducing the

¹ These performance figures are based on validation testing by Avigilon, using Avigilon Control Center 7.14.4 software. Assumes appliance-wide average per camera rates of classified objects leaving the field of view: H5A cameras – one every second; H4A cameras – one every two seconds; non-analytics cameras running Classified Object Detection – one every second.

² Assumes a 3MP camera with 1MP license plate scan area and Frames Per Second (FPS) to recognize license plates up to vehicle speeds in Kilometers Per Hour (KM/H). Results may vary according to camera mounting parameters.

 $^{\scriptscriptstyle 3}$ For cameras at 2MP and 30 frames per second (fps).

⁴ Requires H5A, H4A cameras, or Classified Object Detection running on non-analytic cameras.

⁵ Requires LPR Performance mode to be enabled. Available with ACC version 7.14.6 or later. LPR Performance mode will limit other analytics on your AI NVR. See the AI NVR user guide for more information.

⁶ Requires installation of the AINVR-STD-PRK Performance Kit on the AI NVR Standard.

Part number varies based on total storage capacity 🕒.

NVR5 SERIES

MSRP FROM \$5,738

The fifth-generation Avigilon Network Video Recorder (NVR5) delivers unparalleled, high-performance recording, throughput, data availability, and protection for your Avigilon video security system. Featuring the densest storage capacity Avigilon has to offer on a single NVR, security teams can cost-effectively scale up to petabytes of storage at a single location, with up to 432 TB in storage per NVR.

SPECIFICATIONS		ł	•	• •			
GENERATION	NVR5	N۱	/R5	NVR5	NVR4		
MODEL	PREMIUM	PREM	лілм	STANDARD⁺	VALUE		
Storage Capacity	256TB to 432TB	192TB to 223TB	96TB to 160TB	16TB to 64TB	6TB, 12TB, 16TB, 24TB		
Max. Total Throughput (Mbps)	2,100	2,100		1,400	428		
Max. Record Rate	1,500	1,500		8005	300		
Max. Playback Rate	600 ³	600 ³		600	128		
Max. Cameras Supported for Appearance Search only	200	2	00	200	504		
+ Facial Recognition	50	5	0	50	154		
LPR Lanes ² , 10FPS (<48 KM/H)	10	12	6	6	1		
Support ¹	5YR, 4HR, Mission Critital	5YR, 4HR, Mission Critital		5YR, 4HR, Mission Critital		5YR NBD	3YR NBD
Redundancy	RAID60	RAID60	RAID6	RAID6	RAID5		
Out of Band Management	iLO Advanced	idrac e	nterprise	iDRAC Enterprise	iDRAC Express		





*NVR5 Standard Models will be available for orders in July 2022.

¹Warranty coverage and support Service Level Agreement is subject to end user's geographic location. Please refer to <u>avigilon.com/support/warranty/avigilon</u> for more information.

²Requires ACC 7.14.10 or later.

³ The maximum playback throughput for Premium can be increased by reducing the recording throughput.

⁴ The NVR4 Value requires an additional GPU kit to enable Avigilon Appearance Search technology.

 $^{\rm 5}$ The maximum recording throughput for Standard can be increased by adding a second CPU kit and a 10GbE Network Card.

NVR & WORKSTATIONS

The Avigilon Workstation lineup offers a simple and easy way to bring high-performance monitoring to new and existing systems.Select either a two- or four-monitor workstation, pre-loaded with ACC Client software, and featuring a maximum resolution of 3840 x 2160 (4K) per monitor.

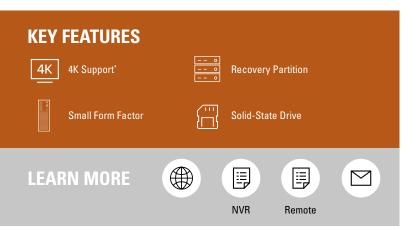




SPECIFICATIONS

MODEL NAME		NVR4X WO	RKSTATION	REMOTE MONITORING WORKSTATION			
PART NUMBER		NVR4X-WKS-4TB	NVR4X-WKS-8TB	RM 6-WKS-4MN	RM6-WKS-2MN		
	2 MP @ 30 fps	18 Primary Streams		22 Primary Streams + 14 Secondary Streams	18 Primary Streams		
	4 MP @ 30 fps	18 Primary	/ Streams	22 Primary Streams + 14 Secondary Streams	18 Primary Streams		
Video Playback Performance	8 MP @ 30 fps	4 Primary Streams + 1	4 Secondary Streams	4 Primary Streams + 32 Secondary Streams	4 Primary Streams + 14 Secondary Streams		
	16 MP @ 24 fps	2 Primary Streams + 1	6 Secondary Streams	2 Primary Streams + 34 Secondary Streams	2 Primary Streams + 16 Secondary Streams		
	61 MP @ 7 fps	4 Primary Streams + 1	4 Secondary Streams	6 Primary Streams + 30 Secondary Streams	4 Primary Streams + 14 Secondary Streams		
Supported Monitor		Interfaces Combir mDP, DP, a (DP and HDMI adap	ind HDMI	Combination of up to 4: mDP, DP, and HDMI (DP and HDMI adapters are supplied)	Combination of up to 2: mDP, DP, and HDMI (DP and HDMI adapters are supplied)		
Operating System	Microsoft Windows 10 IoT Enterprise LTSB (2019)			Microsoft Windows 10 IoT Enterprise LTSB (2019)			
Processor		Intel Core i3	(10th Gen)	Intel [®] Core™ i5 1(11th Gen)	Intel Core i3 (10th Gen)		
Memory		8 GB DD	R4 RAM	32 GB DDR4 RAM	8 GB DDR4 RAM		
OS Drive		M.2 256GB PCIe N	VMe Class 40 SSD	M.2 256GB PCIe N	/Me Class 40 SSD		
Video Data Drive		1 SATA drive, 4 TB HDD	1 SATA drive, 8 TB HDD	-	-		
Storage				256 GB M.2 SSE) + 500 GB HDD		
Network Interface		2 × 1 Gigabit Ethe (1000B		2 × 1 Gigabit Ethernet R	J-45 ports (1000Base-T)		
Video Outputs		2 active (4 × mDP)	4 active (4 × mDP)	2 active (4 × mDP)		
Optical Drive		DVD	RW	DVD	RW		

-- o



*ACC Client software at 200% DPI scaling

MSRP FROM \$2,893

NVR PREMIUM FIPS SERIES

The fifth-generation Avigilon Network Video Recorder (NVR5 FIPS) FIPS series delivers secure, high-performance recording, throughput, data availability, and protection for your Avigilon video security system. Our network security recorders are pre-hardened to meet FIPS 140-2 Level 2 Security Requirements and protect data-at-rest. All NVRs are preloaded with Avigilon Control Center (ACCTM) video management software that uses FIPS-compliant cryptography for secure network video recording and video encryption. Avigilon cameras connected to NVR5 Servers encrypt data-inflight using FIPS-compliant cryptography.

SPECIFICATIONS

MODEL NAME	NVR5 PREMIUM FIPS SERIES				
PART NUMBER					
Storage Capacity (TB) 🕑	96 128 160				
Max. Total Throughput (Mbps)	1450				
Max. Record Rate	1000				
Max. Playback Rate	450				
Max. Cameras Supported for Appearance Search only	200				
+ Facial Recognition	50				
LPR Lanes, 10FPS (<48 KM/H)	4				
Support1	5YR 4HR, Mission Critical				
Redundancy	RAID6				
Out of Band Management	iDRAC Enterprise				

CAMERA & ANALYTICS SUPPORT

	MAXIMUM SUPPO	RTED CAMERAS BY FEATURE ¹	NUMBER OF LPR LANES ²			
MODEL	APPEARANCE SEARCH ONLY ³	FACIAL RECOGNITION + APPEARANCE SEARCH ²	5 FPS (<16KM/H)	10 FPS (<48KM/H)	20 FPS (<100KM/H)	30 FPS (<150KM/H)
NVR5 PREMIUM FIPS	200	50	8	4	2	1



¹ These performance figures are based on validation testing by Avigilon. Assumes appliance-wide average per camera rates of classified objects leaving field of view: - H5A Cameras - One every second;

- H4A Cameras - One every two seconds. Additional licences may be required. For more information, contact Avigilon Sales.

² Assumes a 3 MP camera with 1 MP licence plate scan area and Frames Per Second (FPS) to recognize license plates up to vehicle speeds in Kilometers Per Hour (KM/H). Results may vary according to camer mounting parameters. ACC 7.14.10 or later is required.

³ Requires H5A or H4A cameras. The Avigilon Appearance Search camera support limit does not affect any NVR throughputs for simultaneous recording, playback and live streaming.

HD VIDEO APPLIANCES

MSRP FROM \$2,950

All-in-one solutions designed to reduce the cost and complexity of video security by simplifying deployment and maintenance.

SPECIFICATION	NS						annen itt 1 ontige			
MODEL NAME		HD	VIDEO APPLIAN	CE	HD VIDEO APPLIANCE PRO					
PART NUMBER			VMA-AS3-8P C		١	/MA-AS3-16P ()		/MA-AS3-24P (
Total Capacity () Storage (TB) Configuration		2	4	8	6	9	12	12	18	24
		1 x 3.5" HDD			4 x 3.5" HDD					
	Redundancy	None			RAID 5					
OS Drive						1 x SSD				
Max. Recording Rate			Up to 100 Mbps				Up to 30	00 Mbps		
Local Monitor Output Support						2 HDMI Ports				
Embedded Network Switch		8 ports			16 ports			24 ports		
	Requirements	ACC Enterprise license and Optional Analytics Kit								
Avigilon Appearance Search & Face Recognition Technology	Number of Avigilon Analytics-Enabled Cameras	50 Avigilon Appearance Search or 35 Avigilon Appearance Search + 15 Face Recognition ¹								



¹ Cameras with face recognition support also include Avigilon Appearance Search functionality.

Part number varies based on total storage capacity ().

ES APPLIANCE

Designed to keep video analytics and storage at the edge of the network to help lower bandwidth requirements for monitoring remote sites and decrease your system's total cost of ownership.

MSRP FROM \$2,239

SPECIFICATIONS	GVIGLON
MODEL NAME	ES 8-PORT APPLIANCE
PART NUMBER	VMA-ENVR1-8P C A
Storage Capacity (TB) 🕑	4 8
Max. Recording Rate	130 Mbps
Appliance Analytics Support	Yes1
Form Factor	Small form factor, optional rack mount
Embedded Network PoE Switch	8 ports

LEARN MORE



¹ Requires ACC7-VAC optional licenses.

Part number varies based on total storage capacity ().

ACC ES RUGGED APPLIANCE

A rugged and reliable solution for harsh environmental conditions, purpose-built to meet the challenges that are commonly faced in city security, critical infrastructure and temporary security applications.

SPECIFICATIONS

MODEL NAME	ACC ES RUGGED 8-PORT APPLIANCE					
PART NUMBER	VMA-RPA-RGD-8P2	VMA-RPA-RGD-8P4				
Storage Capacity (TB)	2	4				
Max. Recording Rate	130 Mbps					
Analytics Support	Yes ¹					
Form Factor	Ruggedized case with DIN rail mount option included					
Embedded Network PoE Switch	8 ports					
Warranty	5 уеа	r warranty				



	Video Analytics		Embedded Video Management Software
\mathcal{P}	Low Voltage Operation		Solid-State Drive
	Remote Notifications	ANA ANA	Shock & Vibration Tolerant
ړ	Isolated Digital I/O		High Temperature Range
LEA	RN MORE		

¹ Analytics features are included by default with the addition of ACC camera licenses.



MSRP FROM \$7,818

AVIGILON VIDEO ARCHIVE

Cost-effective storage option that provides a path for expanding video archives incrementally over time, delivering exceptional reliability with near-zero downtime.

SPECIFICATIONS							
MODEL NAME			AVIGILON VIDE	O ARCHIVE			
PART NUMBER	AVA-HED1- C TB' AVA-EXP1- C TB'						
Storage Capacity (TB) 🕞	225	488	751	263	526	789	
Form Factor	5U						
Max. Number of NVRs Connected	4 per Head Unit when attached directly; 12 per Head Unit when using 2 network switches ²						
Redundancy	Erasure coding						
Connectivity			iSCS	1			

LEARN MORE



¹ Head units house the controllers that connect either directly with up to 4 NVRs or indirectly with up to 12 NVRs using 2 network switches. Expansion units need to be installed in the same rack and connected to Head Units to expand the capacity up to 1.5PB.

² 12 NVRs must be connected through 2x 10GbE SFP+ network switches to ensure redundancy. The switches are not sold by Avigilon and should be sourced by the customer. Each switch must support at least 12x Downlink ports (1 per NVR) and 4x Uplink ports.

Part number varies based on total storage capacity ().



AVIGILON AI APPLIANCE

Enhance the security of your site by incorporating Avigilon Next-Generation Video Analytics on third-party and Avigilon's non-analytic cameras.

SPECIFICATIONS

MODEL NAME	AI APPLIANCE 2		
PART NUMBER	VMA-AIA2-CG1 VMA-AIA2-CG2		
Max. Number of Channels	25	50	
Number of Channels Included	10 30		
Form Factor	2U rack mount		
Local Monitor Output Support	No		
Embedded Network Switch	No		

CAMERA & ANALYTICS SUPPORT

		NON-ANALYTIC CAMERAS ¹		
MODEL	CLASSIFIED OBJECT Detection only ³ Or	CLASSIFIED Object detection + Or Appearance search ²	CLASSIFIED OBJECT DETECTION + APPEARANCE SEARCH ² + FACIAL RECOGNITION	
AI Appliance 2 CG2	50	50	43	
AI Appliance 2 CG1	25	25	22	

LEARN MORE



¹These performance figures are based on validation testing by Avigilon, using Avigilon Control Center^{**} software version 7.6.4. Assumes appliance-wide average per camera rates of classified objects leaving the field of view:

H5A cameras: one every second

• H4A cameras: one every two seconds

• Non-analytics cameras running Classified Object Detection: one every second Additional licenses may be required. For more information, contact Avigilon Sales.

³For cameras at 2 MP and 30 images per second (ips).







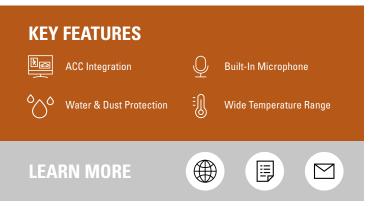
IP HORN SPEAKER

The IP Horn speaker integrates with Avigilon Control Center (ACC) video management software, equipping operators with superior situational awareness to address trespassing or deter intruders.

SPECIFICATIONS

MODEL NAME	IP HORN SPEAKER 2
PART NUMBER	ACC-SPEAKER
Power Source	PoE/PoE+
Power Consumption	13 W (Using PoE), 22 W (Using PoE+)
Amplifier Rated Output	8 W (Using PoE), 15 W (Using PoE+)
Sensitivity	112 dB (1 W, 1 ml (500 Hz - 2.5 kHz, peak level) 124 dB (at PoE+ powered, 15 W, 1 ml (500 Hz - 2.5 kHz, peak level) 121 dB (at PoE powered, 8 W, 1 ml (500 Hz - 2.5 kHz, peak level l
Frequency Response	280 Hz - 12.5 kHz
Sampling Frequency	8 - 48 kHz
Audio Compression Method	G.711u/a, G.722, L16 (8 - 48kHz)
Environmental	IP66
Operating Temperature	30 'C to +55 'C (-22 'F to +131 'F
Warranty	5-year warranty


-- o











((++)) ENTERPRISE-GRADE PRIVATE BROADBAND

Nitro by Motorola Solutions is a Citizens Broadband Radio Service (CBRS) platform that combines private broadband data with business-critical voice, delivering enterprise-grade private LTE that is easy-to-deploy and outperforms Wi-Fi. Nitro's integration with Avigilon video security cameras provides large, remote or dense sites with greater video coverage, reliable performance, and robust data security and privacy.*



NITRO

Designed to be deployed like a Wi-Fi network, Citizens Broadband Radio Service Devices (CBSDs) are mounted in desired locations and connected to other network gear typically racked in a central location. Avigilon camera connectivity into a Nitro network requires a fixed device containing a Nitro SIM card to gain network access and bridge the camera's ethernet communication capability with the network's CBRS wireless protocol.

SYSTEM COMPONENTS

DEVICE IMAGE	DEVICE NAME	DEVICE TYPE	PART NUMBER	DESCRIPTION
	SLX 2000	CBSD (Access Point)	AAE20048ENA1AN	Indoor CBSD 3550-3700M 250mW Includes: CBSD with 64 active stream support, wall/ceiling mount hardware, integrated 8dBi antenna, copper ethernet or fiber backhaul, POE++ or 12V DC input, integrated GPS receiver, PTP license.
· · ·	SLX 4000	CBSD (Access Point)	AAE40048ENB2AN	Outdoor CBSD 3550-3700M 316mW. Includes: CBSD with 64 active stream support, pole/wall mount hardware (including adapter bands), copper ethernet backhaul, DC -40 to -57V, 10m DC power cable, GPS antenna for direct mount.
	SLN 1000	Two-Way Radio	HK2120A	Purpose-built CBRS radio, delivering highly reliable broadband push-to-talk. Featuring a built-in Wi-Fi hotspot, the SLN 1000 helps you get the most out of legacy radio equipment, while taking advantage of CBRS mobility and security.
diss edination de sé	JUNIPER SRX 345 FIREWALL	Firewall/ Router (two (2) required)	T8577A	All Nitro networks require a minimum of one (1) SRX 345 for connectivity to the Nitro Cloud Core. Connection will be through the customer-provided Internet connection. Redundant links and/or redundant configurations are supported, additional switching not included.
	HPE ProLiant DL20 Gen10 Server	OnPrem Edge Gateway	SQM01SUM0319A	Includes: Nitro On-Prem Edge Gateway hardware (HP DL 20 appliance), NA AC power cord, and software. If redundancy or expansion is required, order a quantity of two.
	uFalconSTG PTP Bundle	PTP Timing Source	DSBNDLMSI2	Includes: uFalconSTG PTP, AC/DC Power Adapter, and a rack mounting shelf. All Nitro CBSDs require a timing source, either PTP or GPS. The uFalconSTG PTP provides PTP timing for up to 32 CBSDs, AC/DC power adapter and the rack mounting shelf items detailed below.
N/A	Expansion uFalconSTG PTP with AC/DC adapter	PTP Bundle	DSBNDLMSI21	Includes: PTP server with the AC/DC power adapter and is appropriate when a second co-located PTP server is required (i.e. expansion or redundancy).
N/A	EDGE TIMING MASTER	PTP Accessories	DSMFALCONST8SEGHOC	This is an expansion uFalconSTG PTP server that can be purchased to have redundancy in a network, if a network is being expanded beyond 32 CBSDs or if a spare PTP server is desired. The DSBNDLMSI2 bundle already includes a uFalconSTG PTP server.



*Nitro parts are sold by Motorola Solutions. To resell Nitro, an Avigilon Partner must apply to become a Motorola Solutions Partner: <u>partnerapply.motorolasolutions.com</u>

Please inquire with your local Avigilon sales representative to learn more.





BODY-WORN CAMERAS

Commercial organizations need a mobile video security solution that protects people and proves professionalism. Next-generation body-worn cameras from Motorola Solutions capture high-quality audio and video from the wearer's perspective. Seamless integration with existing video management infrastructure via WiFi enhances situational awareness in the control room, delivering a powerful new narrative and enabling a smarter response.

VT100 CAMERAS

Designed to complement your current security function, providing additional body-worn protection to staff throughout any organization. Available for global use in commercial applications.

SPECIFICATIONS

MODEL NAME	VT100		
PART NUMBER		VT-100-N	
	Dimensions (H x W x D)	3.1 x 2.0 x 0.9 in (80 x 51 x 22 mm)	
Features	Weight	2.54 oz (72 g)	
Teatures	Charging	Up to five hours from fully flat battery	
	Bluetooth	No	
	Recording Storage	16 GB	
	Recording Time	Up to three hours	
Video	Battery On Standby	Six months	
VILLEO	Battery Type	Lithium-Ion	
	Horizontal Field of View	130 degrees	
	Peer-Assisted Recording	No	
	WiFi Specification	802.11 b/g/n (2.4 GHz & 5 GHz)	
WiFi	WiFi Security	WPA2-PSK	
	WiFi Streaming	640x360 15 fps. Compatible with ONStream.	

-- 0 -- 0



SECURITY & CERTIFICATION

Storage Media	Internal solid state
Access	Sealed unit, no user access to storage media or battery
EMC Certification	Yes
FCC Certification	Yes
CE Certification	Yes
Environmental Certification	IP54 weather rating



MSRP FROM \$472

VB400 CAMERAS

Ruggedized camera with advanced recording and communications features enabling security professionals in commercial organizations to perform their best when it matters most.

SPECIFICATIONS

MODEL NAME		VB400
PART NUMBER		VB-400-64- 🖡
	Dimensions (H x W x D)	2.7 x 3.5 x 1.04 in (68 x 89 x 26.6 mm)
Features	Weight	5.7 oz (162 g), plus mounting
Teatules	Charging	Up to eight hours from fully flat battery
	Bluetooth	BT 2.1 + EDR, BLE 4.2
	Recording Storage	64 GB
	Recording Time	Up to 12 hours
Video	Battery On Standby	48 hours
Video	Battery Type	Lithium-Polymer
	Horizontal Field of View	120 degrees
	Peer-Assisted Recording	Within 32.8 ft (10 m) of another device
	WiFi Specification	802.11 a/b/g/n (2.4 GHz & 5 GHz)
WiFi	WiFi Security	WPA2-PSK
	WiFi Streaming	640 x 360, 25 or 30 fps
FIXING AND MOUNT OPTIONS (F)		
QR-N	Quick Release Fixing Suitable for attaching to the quick release fixing options	
KF-N	Klick Fast Harness	Suitable for directly attaching to the klick fast fixing options
VF-N	Close-Fit Mount	Suitable for attaching to the close fit mount options
ALIG	Alligator Clip	Comes with a factory fitted alligator clip



SECURITY & CERTIFICATION

Storage Media	Internal solid state
Access	Sealed unit, no user access to storage media or battery
EMC Certification	Yes
FCC Certification	Yes
CE Certification	Yes
Environmental Certification	IP67 weather rating

Part number varies based on fixing or mount options ().

MSRP FROM \$759



BODY-WORN CAMERA ACCESSORIES

MSRP FROM \$7.50*

There are a variety of accessories to ensure your body-worn camera can be fixed securely to any uniform or clothing.

COMPATIBILITY				1-1	
MODEL NAME	VB-400 WITH Quick Release Back	VB-400 WITH KLICK FAST BACK	VB-400 WITH CLOSE FIT BACK	VB-400 WITH Alligator Clip	VT100
PART NUMBER	VB-440-64-QR-N	VB-440-64-KF-N	VB-440-64-VF-N	VB-440-64-ALIG	VT-100-N
Custom VB400 Front-button Sticker (Design) (VB-400-ID-CUS-ART)	Compatible	Compatible	Compatible	Compatible	
Custom VB400 Front-button Sticker (Print) (VB-400-ID-CUS-100 or 250/1000/5000)	Compatible	Compatible	Compatible	Compatible	
Klick Fast Quick Release Stud (VB-400-QR-KFSTUD)	Compatible				
Klick Fast Quick Release Tilt Mount (VB-400-QR-KFTILT)	Compatible				
Klick Fast Quick Release Wide Tilt Mount (VB-400-QR-KFTILT2)	Compatible				
Quick Release Sports Camera Pillar (VB-400-QR-SPORT)	Compatible				
Klick Fast 3-Point Chest Harness (KF-HARN3)1	Compatible	Compatible			
Klick Fast 4-Point Chest Harness (KF-HARN4)1	Compatible	Compatible			
Klick Fast Shoulder Harness (KF-HARN5) ¹	Compatible	Compatible			
Klick Fast Uniform Screw-on Dock (KF-SCREW) ²	Compatible	Compatible			
Klick Fast Radio Loop Dock (KF-LOOP) ²	Compatible	Compatible			
Klick Fast Dock Clamp (KF-DOCKCLAMP) ²	Compatible	Compatible			
Klick Fast Dock Epaulette (KF-DOCKEP) ²	Compatible	Compatible			
Klick Fast Magnetic Mounting Set (w/o magnet) (KF-MAGMOUNT) ²	Compatible	Compatible			
Klick Fast Dock for MOLLE Vests (KF-MOLLEVEST) ²	Compatible	Compatible			
Close-Fit Magnetic Mount (VB-400-VF-MAG)			Compatible		
Close-Fit Double MOLLE Mount (VB-400-VF-MOL2)			Compatible		
Custom VT100 Front-panel ID Card (Design) (VT-100-ID-CUS-ART)					Compatible
Custom VT100 Front-panel ID Card (Print) (VT-100-ID-CUS-250 or 1000 /5000)					Compatible
VT100 Rotatable Long Alligator Clip (VT-100-FIX-ALIG)					Compatible
VT100 Epaulette (Shoulder) Clip (VT-100-FIX-EP)					Compatible
VT100 Sports Camera Pillar (VT-100-FIX-SPORT)					Compatible
VT100 Klick Fast Stud (VT-100-FIX-KF-ALT)					Compatible
Lanyard with 5 Breakpoints and 2 Loops (AC-LANYARD-05)					Compatible

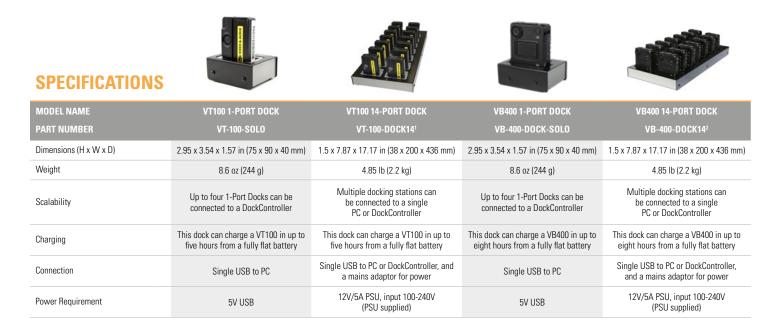
*Based on AC-LANYARD-05.

¹ Klick Fast Harnesses are compatible with the VB-440-64-QR-N when used in conjunction with Klick Fast Quick Release Fixings. Also available for the VB-440-64-KF-N camera.

² Available for the VB-440-64-QR-N when used in conjunction with Klick Fast Quick Release Fixings.

BODY-WORN CAMERA DOCKS

For downloading of video and rapid charging of body-worn cameras.



LEARN MORE



¹ Part number varies based on power outlets: VT-100-DOCK14/US, VT-100-DOCK14/UK, VT-100-DOCK14/EU, VT-100-DOCK14/ROW.

² Part number varies based on power outlets: VB-400-DOCK14/US, VB-400-DOCK14/UK, VB-400-DOCK14/EU, VB-400-DOCK14/ROW.

MSRP FROM \$108

RFID READER & ACCESSORIES

Connect an RFID reader to a DockController device to make body-worn camera allocation quicker and easier, using your organization's existing ID or access cards.

SPECIFICATIONS

MODEL NAME	RFID READER		
		RF-220	
PART NUMBER			
	Typical Usage	Attached to a DC-200 via USB connection	
General Information	Management Software	VideoManager	
General information	Warranty	1 year return to manufacturer warranty	
	Snap-in Holder	The Snap-in Holder is used to fix the RF-220 to a flat surface	
0. 0.14/ . 17	Dimensions (H x W x D)	3.5 x 2.2 x 0.7 in (88 x 56 x 18 mm)	
Size & Weight	Weight	4.1 oz (115 g)	
	Frequency	Low Frequency: 134.2 kHz, High Frequency: 13.56 MHz	
	Read / Write Distance	4 in (100 mm) for both Low Frequency and High Frequency	
Technical Specifications	Supported Compatible Card Standards	Including but not limited to: ISO1443A (e.g. MIFARE Classic) ISO14443B (e.g. HID iCLASS) ISO15693 (e.g. HID iCLASS SE)	

ISO15693 (e.g. HID ICLASS SE) Access Control Manager (ACM) door access cards



RFID READER ACCESSORIES

ТҮРЕ	PART NUMBER
RFID Sticker-Style Tag (x10)	RF-STICKER-10
RFID-Card (x10)	RF-CARD-10

RFID Readers and accessories are compatible with VT100 & VB400 body-worn cameras

MSRP FROM \$925

DOCK CONTROLLER

Simultaneously manage up to 84 body-worn cameras while also assigning them to operators using VideoManager software.

MSRP FROM \$919



-- 0 -- 0

SPECIFICATIONS

MODEL NAME	DOCK CONTROLLER		
PART NUMBER		DC-200/ 🖪	
	Typical Usage	Connected to VideoManager over Ethernet, with multiple docks attached via USB	
General Information	Management Software	VideoManager	
	Warranty	1 year return to manufacturer warranty	
Size & Weight	Dimensions (H x W x D)	6.1 x 5.3 x 1.5 in (154 x 136 x 37 mm)	
Size & Weight	Weight	23.3 oz (660 g)	
Scalability	Body-Worn Camera Support	Connect up to 84 body-worn cameras to one DC-200. Ideal for use with 14-port docks. Can also be used with up to 4 individual 1-port docks.	
	Unlimited VideoManager Connectivity	There is no limit on the number of DC-200s that can be connected to an instance of VideoManager	
	Operating Temperature	32 to 104 °F (0 to 40 °C)	
	Storage Temperature	-67 to +158 °F (-55 to +70 °C)	
Technical Specifications	Input Voltage (to supplied external power supply)	100 - 240V, 47 - 63Hz	
	Maximum Power Consumption	20W	
	High-Speed Footage Downloads	Gigabit Ethernet Port (1000/100/10 mbps) for rapid footage download and body-worn camera assignment	
	RFID-Compatible	Attach an RFID reader to one of the DC-200's USB ports to enable quick body-worn camera assignment	
Connoctivity	Bandwidth Restrictions	Apply bandwidth rules to individual DC-200s to control how much footage is uploaded to VideoManager, and when	
Connectivity	High-Priority Configuration	Prioritize certain DC-200s to ensure that their footage is downloaded to VideoManager first	
	Slow Connection Configuration	DC-200s with this setting enabled will continuously try to offload footage to VideoManager, ignoring the bandwidth limit	
	Shared Bandwidth Groups	Add multiple DC-200s to one bandwidth group to ensure that the bandwidth limit is shared equally between them	

KEY FEATURES



EQ Supports RFID Touch-A


LEARN MORE



REGIONAL COMPATIBILITY

US	United States
UK	United Kingdom
Ð	Europe
AUS	Australia
ROW	Rest of World

Part number varies based on regional compatibility ().



MOTOROLA SOLUTIONS INTEGRATIONS

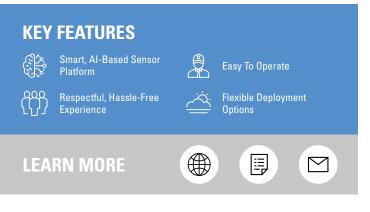
Motorola Solutions integrations offer an integrated approach to fixed video and security applications. Security can combine Avigilon Control Center (ACC) with their security solutions such as advanced weapons detection system and companion application that helps to improve consistency and effectiveness of response actions.

CONCEALED WEAPONS DETECTION

Motorola Solutions Concealed Weapons Detection (CWD)*, powered by Evolv Technology, helps to proactively keep people and assets safe by using advanced sensors and artificial intelligence to detect a wide range of concealed weapons and threats. It is the world's first and only touchless security screening solution that is conducive to supporting post-pandemic security screening requirements.

SPECIFICATIONS

		Depth	40.3in (102.4cm)		
	Dual Lane	Width	130.6in (331.7cm)		
Dimensions		Length	74in (188cm)		
Dimensions		Depth	40.3in (102.4cm)		
	Single Lane	Width	73.8in (187.5cm)		
		Length	74in (188cm)		
Mat	Lip		0.184in (0.47cm)		
IVIAL	Aat Height		0.89in (2.3cm)		
Waight	Dual Lane		352 lbs (159.7kg)		
vveigitt	Weight Single Lane		281 lbs (127.5kg)		
Lane Opening			Each 39.8in (101.1cm)		
ELECTRICAL					
Power			100VAC - 240VAC (+/-10%); single phase; with power cord supplied		
Power Consumption			200W max power consumption		
COMPONENTS					
Cameras			2 situational awareness cameras (front and rear) ¹		
Tablet Diaplay			15.6inch display (39.6cm) , 2 per lane (1 Floor and 1 Desktop Stand)		
Tablet Display			Standard or Outdoor tablets based on optional Outdoor unit		



PHYSICAL CONFIGURATION

CONFIGURATION	DESCRIPTION
2 lane	From the perspective of the security operator watching people exit the towers, the receiver towers are on both sides of the center transmitter tower.
1 lane, Right Side	From the perspective of the security operator watching people exit the towers, the receiver tower is on the right side of the transmitter tower.
1 lane, Left Side	From the perspective of the security operator watching people exit the towers, the receiver tower is on the left side of the transmitter tower.

*Available to customers only in North America.

¹ Camera ports are isolated from Express internal and external networks.



Ø

MSRP FROM \$158,405

COMPASS DECISION MANAGEMENT SYSTEM

Motorola Solutions Compass Decision Management SystemTM offers an intuitive operational interface that supports the decision-making process for control room security operators. From a single pane of glass, it provides organizations with a companion application that helps to improve consistency and effectiveness of response actions, by presenting better insights from all their connected safety and security systems. Operators only have to follow step-by-step instructions, aided by video streams and audio calls for a prescriptive, consistent incident response every time.



Þ

SPECIFICATIONS

Supported Subsystem Categories	Video Recorders, Video Management Software, Access Control Software, Alarm Panels, Building Management Software, VolP Devices
Supported Subsystems	Compass Integration Drivers Fact Sheet
Supported Industry Standards	ONVIF-S/G, RTSP, ContactID, SIA, Ademco High Speed, Sescoa, Modbus, OPC-DA, MQTT, SNMP
Data Room Servers (Minimum Requirements)	Windows Server 2019, Intel Xeon CPU(s), 32GB RAM, 1TB hard drive space
Virtualization Options	Windows Server 2019 on VMWare or HyperV
Compass SDK	Available free of cost, based in Java language. Allows integration of video, access control and alarm panel subsystems with Compass
Control Room / Workstations	Users operate Compass with a Web Browser. Google Chrome and Mozilla Firefox are supported browsers
User Authentication	Native, Active Directory, LDAP, LDAP-S, OpenID
GIS Engines	Google Maps, OpenStreetMap



* Currently not available in North America.





LICENSE PLATE RECOGNITION SOLUTIONS

License plate recognition (LPR) systems from Motorola Solutions aren't one-size fits all, but rather designed for specific environmental needs. Our purpose-built applications for enterprise ensure your data is actionable and secure. Add an unmatched layer of efficiency to your parking and security operations with license plate recognition detections, patented vehicle location analytics and plate-based enforcement tools.

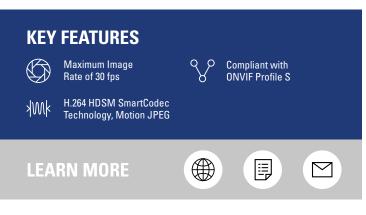
H4 LICENSE PLATE CAPTURE (LPC) KIT

Uses IR illumination, visible light filtering and license plate recognition analytics to capture license plates at typical vehicle speeds in varying lighting conditions.

SPECIFICATIONS

F1.6, P-Iris

MODEL NAME	H4 LPC
PART NUMBER ¹	3.0C-HD-LP-B1
Resolution	3 MP
Image Sensor (progressive scan CMOS)	1/2.8″
Max. Dynamic Range	-
Maximum Capture Speed	100 km/h (62 mph)
Max. IR Illumination Distance (single lane / dual lane)	30 m (100 ft) / 14 m (46 ft)
Environmental	IP66 weather rating ²
LENS (REMOTE ZOOM AND FOCUS)	
4.7–84.6 mm,	$3.5^{\circ} - 59^{\circ}$



Minimum Illumination (monochrome)

AUDIO, POWER & STORAGE

0 lux

Audio Compression Method	G.711 PCM 8 kHz
Audio Input/Output	Line level input/output
External I/O Terminals	4 alarm in, 2 alarm out
External Power Source	VDC: 12 V, VAC: 24 V
PoE Power Source	2x IEEE 802.3at Class 4 PoE+
Onboard Storage	SD/SDHC/SDXC slot (minimum class 4, class 6 or better recommended)

¹ This is the part number for the camera module only.

Please see accessories page for enclosure and IR illuminator.

² This is outdoor rated - the kit includes enclosure.

MSRP FROM \$3,245



ABC-123





VIDEO MANAGEMENT SOFTWARE

Whether you're monitoring video from fixed cameras or your suite of body-worn cameras, our video management solutions provide the control and AI-enabled tools to help ensure critical events do not go unnoticed.

ACC SOFTWARE

Powerful software doesn't have to be complicated. ACC software leverages AI technology to give you control over your video security and focus your attention on what matters most. Use it with Avigilon cameras and sensors, leverage existing assets by using it with third-party devices.



հե

ABC-123

SPECIFICATIONS

MODEL NAME	CORE	STANDARD	ENTERPRISE
Cameras/Server	24	75	>3001
Servers/Site	1	1	>1001
Client Connections per Server	2	10	Unlimited
Rule Triggers	0	51	Unlimited
Avigilon Presence Detector [™] Event Trigger	No	Ye	28
Self-Learning Video Analytics Event Configuration	No	Ye	28
ACM [™] Identity Verification	No	Ye	25
ACM Identity Search	No	Ye	25
ACM Remote Door Access Grants	No	Ye	2S
ocus of Attention Interface	Ν	lo	Yes
Al Appliance Support	Ν	lo	Yes
Avigilon Pro Camera Support	Ν	lo	Yes
Alarm Search	Ν	lo	Yes
Alarm Notifications and Escalations	Ν	lo	Yes
Avigilon Appearance Search Technology	Ν	lo	Yes
acial Recognition Support	Ν	lo	Yes
No Face Mask Detection	Ν	lo	Yes
icense Plate Recognition and Event Search	Ν	lo	Yes
Multi-Camera Privacy-Blurred Export from Avigilon Appearance Search Results	Ν	lo	Yes
ailover Connections and Redundant Recording	Ν	lo	Yes
Active Directory Integration	Ν	lo	Yes
AI NVR Support		Yes	

LEARN MORE



¹ Avigilon has tested up to the number indicated, however no limits are imposed by licensing. Actual limits will depend on the hardware environment. ONVIF is a trademark of ONVIF, Inc.

ACC SOFTWARE

STANDARD FEATURES

- Automatic device discovery
- Support for third-party ONVIF compliant cameras and encoders including dual streaming
- Support for H.265, H2.654, MPEG4, MJPEG and JPEG2000 codecs
- HDSM[™] and HDSM SmartCodec[™] technology support
- ACC Mobile application
- Light and dark user interface themes
- Unusual Motion and Activity Detection timeline filtering with Skip Play
- Intelligent Motion, thumbnail and event search

LEARN MORE



- Two-factor authentication and emergency privilege override
- Two-person authenticated recorded video viewing

հե

- Avigilon Cloud Services web client
- FIPS 140-2 encryption
- Occupancy Counting analytics*
- Social Distancing analytics*
- Multi-camera export
- System & motion event email notifications

* Cloud connected sites only

ACC CLOUD SERVICES

The Avigilon Cloud Services (ACS) platform connects your ACC sites to the cloud and enables secure access to your system from anywhere using an internet browser. Operators can review live and recorded video as well as monitor the health of all cloud-connected ACC sites, including critical components such as cameras and servers.



հե

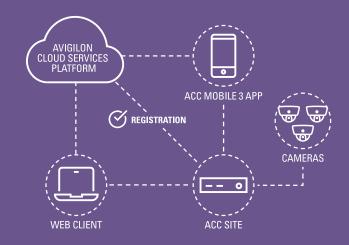
SPECIFICATIONS

	Anywhere Access	Organizations with distributed locations can easily access their ACC sites securely from anywhere on a browser or mobile device.
Centralized Access	Easy Remote Access	Remotely monitor multiple locations and cameras to quickly detect, verify and act on events.
	Cloud Connectivity to ACC Sites	Connect ACC sites to the cloud to converge media access, system management, and integrations.
	Tools for everyday operation	Access live and recorded video, create and view bookmarks, manage PTZ controls, and export videos to a local drive.
	Enhanced Situational Awareness	Provides timely and proactive responses to analytic alarms, sent from ACC software as push notifications directly to the ACC Mobile 3 app.
	Firewall Traversal	Firewall traversal enables secure remote access with minimal or no firewall reconfiguration.
Security	Federated Authentication	Centralize administration of user identities and use corporate credentials to access ACC, ACM and ACS software.
	Seamless User Provisioning	Provisioning users is simple, as existing ACC group privileges are inherited for web client or mobile app viewing.
System Health	Real-time Awareness	Confirm the operational status of your deployment to prioritize site maintenance activities and optimize uptime across all system components.
	Health Dashboard	Review a single health dashboard that rolls up the active status of all recorders and connected cameras.
Monitoring	Remote Configuration Access	Access configuration details of recorders and cameras across all cloud-connected ACC sites.
	Remote Site Upgrades	Push software upgrades remotely to one or more ACC sites simultaneously, ensuring all of your sites are always on the latest versions of ACC.
Technical	Compatible ACC Platform	ACC 7.10 or later is required to connect ACC sites to Avigilon Cloud Services.
Specifications	Compatible ACC Mobile Platform	ACC Mobile 3 App is required to support remote access via a mobile device and to receive analytic alarms from ACC.

KEY FEATURES

The ACS platform enables a modern cloud-connected user experience, accessible without installation from a web browser. It lays the foundation for ACC customers to connect to the cloud and take advantage of capabilities and features that provide centralized access.

Our platform provides for the delivery of value-add services, helping to improve your up-time, and enhance productivity, while also strengthening your security. The ACS platform simplifies the management of physical security systems for customers.



LEARN MORE



SMART ASSURANCE PLAN

The Avigilon Smart Assurance Plan offers optimal protection for your Avigilon Control Center (ACC) video management software in the form of annual and multi-year upgrade plans, ensuring you always have timely access to the newest capabilities and services over the life of your plan.



PLAN DETAILS



3-YEARS

5-YEARS

All plans include:

Eligibility to all ACC software versions released during the life of your plan, which never expires

Advanced System Health

Cost certainty on upgrades for the life of your plan

Easy renewal at the end of your plan's term



ACC 7.14.0 or newer is required to use Smart Update parts.

VIDEOMANAGER SOFTWARE

MSRP FROM \$242*

հուՀ

SUPPORTS VT100 & VB400 BODY-WORN CAMERAS

Browser-based system for management of users and devices as well as the managing, storing and sharing of digital evidence.



SPECIFICATIONS

	Granular Permissions	Users can only access the parts of the VideoManager interface which are relevant to their workflow.
Workflow Control	Granular Sharing	Incidents and videos can be automatically or manually shared between users and groups on VideoManager. Instances can be shared with workers who are not on VideoManager, using time-sensitive links or exports.
	Permissions Overview	Administrators can see permissions associated with a user, and how they got those permissions.
	Priviledge Escalation	Authorized users can temporarily elevate their priviledges for a limited time, in order to perform certain actions on VideoManager.
	Deletion Policies	Configure how long footage is kept on VideoManager before it is deleted.
	Automatic DockController Firmware Upgrades	Ensure your suite of DockControllers always have the latest firmware, eliminating manual upgrades. Configure a specific timeframe for DockController firmware upgrades, to minimize workflow disruption.
	Comprehensive Audit Trail	A comprehensive audit log of every action performed in the system is created. Users can create and download audit logs to view these actions if necessary.
Security	Access Control Keys	Without a device's access control key, undownloaded footage on a device is inaccessible.
	File Space Encryption	Footage, report and export filespaces are automatically encrypted for extra security.
	Bulk Edit	Large numbers of events can be instantaneously deleted or added to incident collections. Large numbers of body-worn cameras can be assigned or upgraded in parallel.
Scalability	User Groups	Put multiple users in a group for sharing and management purposes. Groups can be supervised by individual users, or other groups.
	Reports Creation	Download reports detailing various aspects of VideoManager activity e.g. when devices were docked and undocked.
	Live Statistics	View real-time statistics with information about how VideoManager is being used.
Technical	Compatible Server Platforms	Windows Server 2016 Essentials, Standard and Datacenter, Windows Server 2012 R2 Essentials, Standard and Datacenter, Windows Server 2012 Essentials, Standard and Datacenter, Windows 10 Pro and Enterprise and Windows 8.1 Pro and Enterprise
Specifications	Compatible Client Browsers	Microsoft Internet Explorer 11 (Windows 7/8.1/10), Microsoft Edge 14+ (Windows 10), Firefox 47+ (Windows 10), Chrome 48+ (Windows 7/8.1/10, MAC OS X v10.10).

CONNECTIVITY FEATURES

- Integrates with ACC video management software (via ONStream technology)
- Can be enabled as a central VideoManager, to which other instances of VideoManager ("sites") can be connected
- Connect VideoManager to CommandCentral Vault, for footage storage and correlation with other CommandCentral Suite applications¹
- Group footage and other important media in an incident for ease of view

LEARN MORE



EVIDENCE PREPARATION FEATURES

- Put multiple incidents in an incident collection for sharing and management purposes
- Redact footage and images using effects like bluring, pixelation and highlighting. Audio, text and zoom redactions are also available
- Non-video media (PDFs, MP4s, JPGs), and videos which were not recorded using VT100 or VB400 can be imported to VideoManager and added to incidents

*Based on VM-EPL-VT-CONNECT-1. ¹ Requires CommandCentral Vault subscription.





The Motorola Solutions Access Control Manager (ACM) system is a physical access control system for enterpriseclass installations, designed to help you focus on securing your people, property and assets, while giving you the flexibility to respond to alerts wherever you are. It seamlessly integrates with ACC software to provide you with a powerful and unified security solution that helps you proactively monitor and secure your sites.

ACM 6 SOFTWARE

Motorola Solutions Access Control Manager (ACM) is a physical access control system for enterpriseclass installations, designed to protect people, property and assets with advanced alarm and identity management providing superior control of access to facilities. This 100% browser-based solution offers the flexibility to respond to alerts from anywhere. ACC unification offers a powerful end-to-end security solution to monitor and secure sites.

MSRP FROM \$2,274



8

DETAILS

	Integrated Badging	Ability to design and print badges from within the ACM Browser.
ldentity Management	Collaborations	Collaboration provides the ability to exchange data between the access control appliance application and a large number of other database types (e.g., LDAP, SQL Server, Oracle RDBMS, CSV imports, Generic XML, REST API Tools).
	Identity Correlation Report	Contact tracing tool to help verify identities that may be at risk by having close contact with infected individuals.
	Event Correlation & Alarm Monitoring	Alarm management workflow, with visual representations of alarms using color-based priority indicators, audible alerts, the ability to view live and recorded video, append notes, receive instructions, acknowledge and clear alarms.
Alarm	Integrated Video & Mapping Interface	Automated alarms generated by ACM can be viewed on a map and linked to the associated live or recorded video stream from ACC software.
Management	Email Notifications	Receive automatic email notifications of access control events.
	Identity Mustering	This interactive tracker can pinpoint missing personnel quickly with a real-time visual display of where people are at all times based on their badging activity.
	Controllers & Sub-Panels	Protect and future-proof your access control investment by using open-field hardware from leading manufacturers.
	Intrusion Detection	Integration to intrusion detection systems to automate the management and control within the ACM system.
Open-Field	Wireless Locks	Integration with leading third-party wireless lock vendors.
Hardware Support & Integrations	Biometric Readers	Integration to biometric fingerprint reader technology.
	pivCLASS	Integration with HID® pivCLASS® technology when implemented in an HSPD-12 environment requiring FIPS 201-2 evaluation program approval.
	Video Security	Unification with ACC software and integration with other third-party video management software to better inform responses with video context.
	Turnkey Operation	Easy installation experience with server appliances that are ready to go the moment you plug them in.
	Templates	Wide selection of easy-to-use templates for doors and wiring for faster configuration.
	Customized Reporting	Pre-defined, ready-made reports that can be customized to display important access control data.
Easy to Use & Deploy	Peer-to-Peer Replication	Patented technology that allows for replication of identity data on multiple appliances across many sites. This embedded technology requires no additional software or hardware and simplifies identity management, promotes consistency of identity data and reduces data entry efforts.
	Scalable Deployment Model	ACM appliances allow you to start with what you need on individual appliances, then expand by adding doors and replicating to additional appliances as your organization grows.
	Mobile App	ACM Expedite provides quick and easy access to pre-configured global actions and door commands, allowing operators on-the-go to swiftly perform daily operations such as unlocking a door, and responding to critical events such as a sitewide lockdown – all from their mobile device.

KEY FEATURES

The Motorola Solutions Access Control Manager (ACM) system is designed to keep your focus on securing people, property and assets, and maximize your time by helping you respond immediately to alerts wherever you are. The ACM[™] system is 100% browser-based, requiring no software installation. Deploying hardened linux-based appliances, we use open-field hardware to leverage a breadth of standardized products from trusted manufacturers for different solutions to uniquely fit customer needs. It also supports third party integrations through our RESTful API. The ACM system leverages an open architecture, integrates identity management and video surveillance such as ACC video management software and achieves a high level of scalability with a low cost of ownership. It delivers a ready-to-deploy solution that provides the performance you expect from an enterprise-class solution.

LEARN MORE



ACM 6 SYSTEM

Designed to help you focus on securing your people, property and assets, while giving you the flexibility to respond to alerts wherever you are.

SPECIFICATIONS			(*	VIIIWare BEADY VIIIWare	
EDITION	PROFESSIONAL	ENTERPRISE	ENTERPRISE PLUS	VIRTUAL	
PART NUMBER	AC-APP- <mark>R</mark> R-PRO-6	AC-APP- <mark>R</mark> R-ENT2-6	AC-APP- R-ENT-PLUS-6	AC-APP- R-VM-6-P	
	MSRP from \$2,274	MSRP from \$5,001	MSRP from \$16,143	MSRP from \$3,410	
Appliance Type	Small form factor, desktop	1U rack m	ount chassis	VMware vSphere® ESX(i) 6.5+1 or Microsoft Hyper-V	
Max. Number of Doors	16–32	16–400	16-2048	16-2048	
Max. Simultaneous Operators	ultaneous Operators 10 20		5	50	
Aax. Identities 75,000		250,000 500,000			
Max. Stored Transactions	75,000,000				
Storage	500 GB (7.2K RPM SATA)	1 TB (7.2K RPM SATA 6 Gbps)	1.3 TB (4 x 480 GB SSD RAID5)	1 TB SSD ¹	
Processor	3.7 GHz Intel Pentium® 5400 (4 MB cache, 2C/4T, 65 W)	Intel Xeon E-2124 3.3GHz, 8M cache, 4C/4T, turbo (71W)	3.8 GHz Intel Xeon E3-1270 v6 (8 MB cache, 4C/8T, Turbo, 72 W)	3.8 GHz Intel Xeon E3-1270 v6 (8 MB cache, 4C/8T)	
Memory	4 GB (1 x 4 GB) (2.6 GHz DDR4 Non-ECC)	8GB 2666MT/s DDR4 ECC UDIMM	32 GB (2 x 16 GB) (2400 MT/s DDR4 UDIMMs)	32 GB1	
Network Interface	1 Gigabit Ethernet Intel	1 Gigabit Ethernet Broadcom 5720		1 Gigabit Ethernet ¹	
Replication & Hot Standby Auto Failover No			Yes		
RAID & Hot-Swap Components	Ν	lo	Yes	Yes ¹	
LICENSE OPTIONS					
Max. Number of Doors Supported per License $igoplus$	16 doors 32 doors	16 doors 32 doors 64 doors 128 doors 256 doors 400 doors	16 doors 256 doors 512 doors 1024 doors 2048 doors	16 doors 32 doors 64 doors 128 doors 266 doors 512 doors 1024 doors 2048 doors	

STANDARD FEATURES

- Quick online license management
- Email notification
- Event monitoring and schedules
- Identity search, import/export and management
- Panel and door status
- Preconfigured and custom reports
- Firmware updates
- OSDP In/Out door support
- Backup and restore

- PoE compatible Mercury hardware
- Migration from ACM Embedded
 Controller
- Mercury and HID hardware interoperability
- Software integrations (video, intrusion, wireless locks and visitor management)
- Biometric integrations
- Support for Mercury Security large encoded card formats

• Graphic maps and muster dashboard

8)

- Photo import/export
- Alarm management and acknowledgment
- Badging
- Multi-language
- System configuration templates for doors, wiring, input and output, to enable quick Batch Add set up
- Mercury Security panel certificates for added security
- GSA approved products list

LEARN MORE




¹ System recommendations.

CONTROLLERS & SUB-PANELS

MSRP FROM \$513

8

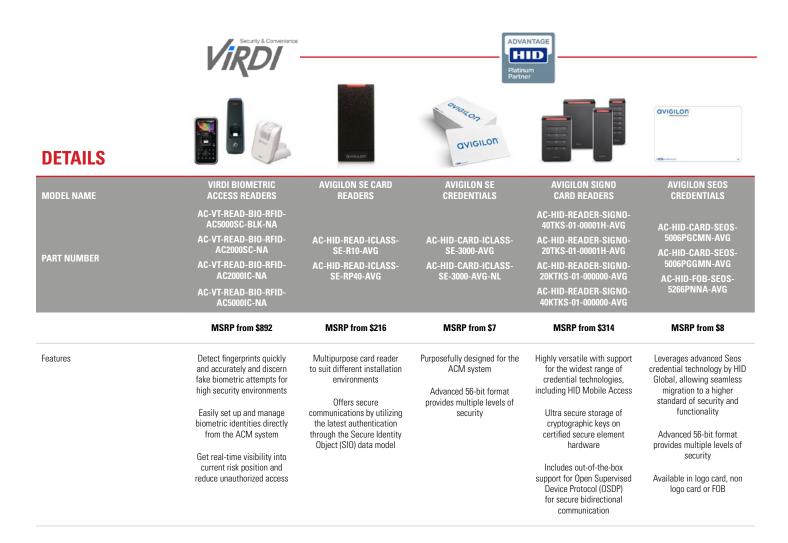
With hardware options for small to enterprise level systems, deploying and managing your ACM system has never been more intuitive and flexible as it is today.



LEARN MORE



The ACM system offers trusted and secure door readers and multipurpose credential options to keep security at the forefront of your facility.



LEARN MORE

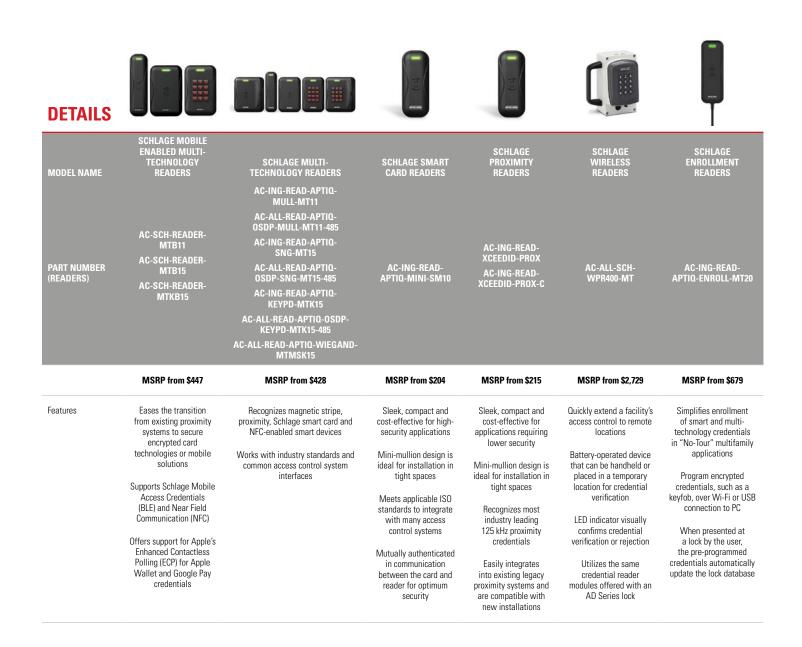


8)

The ACM system offers trusted and secure door readers and multipurpose credential options to keep security at the forefront of your facility.

DETAILS				• •		
MODEL NAME	FARPOINTE DATA CONEKT READERS AND CREDENTIALS	FARPOINTE DATA DELTA READERS	FARPOINTE DATA RANGER READERS	FARPOINTE DATA GUARDIAN READERS	FARPOINTE DATA GIBRALTAR READERS	FARPOINTE DATA PYRAMID READERS
PART NUMBER	AC-FP-READ-CSR-35L- OSDP AC-FP-READ-CSR- 35L-WG AC-FP-MOB-CMC-2 AC-FP-FOB-CSC-2 AC-FP-CARD-CSM-2S AC-FP-CARD-CONEKT- CSM-2P AC-FP-CARD-CONEKT- CSK-2	AC-FP-READ-DELTA3- CSN AC-FP-READ-DELTA3- SECTOR AC-FP-READ-DELTA5- CSN AC-FP-READ-DELTA5- SECTOR AC-FP-READ- DELTA5.3-CSN AC-FP-READ- DELTA5.3-SECTOR AC-FP-READ- DELTA6.4-CSN AC-FP-READ- DELTA6.4-SECTOR	AC-FP-REC-LONG- RANGE-WRR-22 AC-FP-REC-WRR-44	AC-FP-READ- GUARDIAN-VR-P- 403-HA AC-FP-READ- GUARDIAN-VR-P- 405-HA AC-FP-READ- GUARDIAN-VR-P- 410-HA	AC-FP-READ- GIBRALTER-BR-P- 455-HA AC-FP-READ- GIBRALTER-BR-P- 453-HA	AC-FP-READ-P-300-H AC-FP-READ-P-300- H-A AC-FP-READ-P-500-H AC-FP-READ-P-500- H-A AC-FP-READ-P-600- H-A AC-FP-READ-P-620-HA AC-FP-READ-P-640-H AC-FP-READ-P-640- H-A AC-FP-READ-P-710-H AC-FP-READ-P-710-H AC-FP-READ-P-900-H AC-FP-READ-P-900-H AC-FP-READ-P-900-H
	MSRP from \$8	MSRP from \$373	MSRP from \$300	MSRP from \$603	MSRP from \$886	MSRP from \$121
Features	Enables smartphones to be the access credential with a secure smartphone wallet app Readers read Conekt BLE mobile credentials as well as traditional physical credentials Supports industry standard and custom formats	Enhanced smartcard encryption and optional DESFire EV1 and EV2 support Supports industry standard interfaces Based upon the world-standard MIFARE technology, ideal for ISO14443 applications Installs indoors or outdoors	Exceptionally long read range—up to 200 ft (61 m) Ideal for parking facilities, gated communities, marinas and more Supports industry standard electronic access control interfaces	Vandal-resistant with thick polycarbonate material, epoxy potted electronics and tamper proof screws Suited for schools, inner-city environments, correctional facilities, or where heavy machinery is operated	Vandal-resistant with stainless steel built and reinforced with a bullet- resistant Shot Blocker insert and tamper proof screws Suited for schools, correctional facilities, housing authorities, and where heavy equipment is operated	Outstanding read range and excellent read speed Mounts to most surfaces including metal Installs indoors or outdoors Supports industry standard interfaces

The ACM system offers trusted and secure door readers and multipurpose credential cards to keep security at the forefront of your facility.

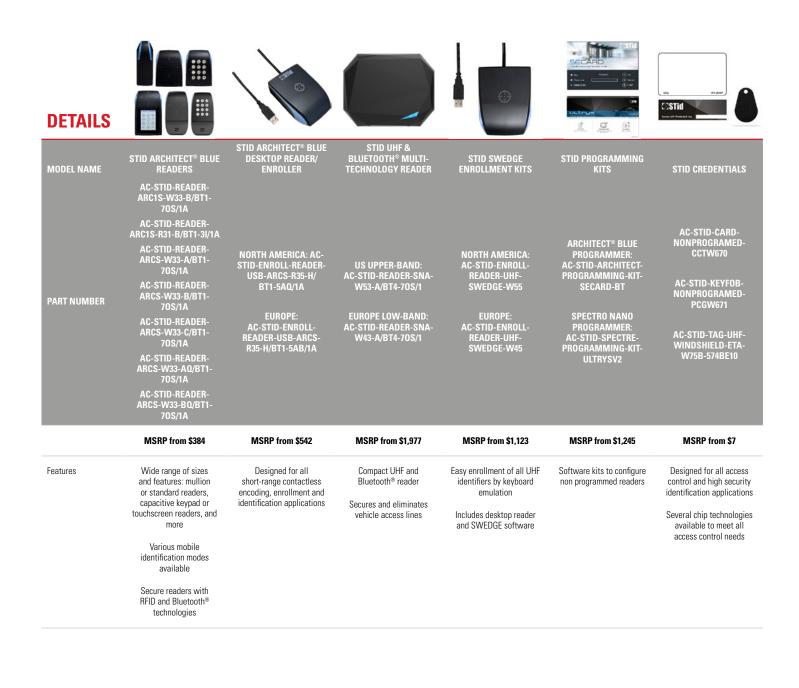


LEARN MORE



For full list of part numbers including credentials, contact your local sales representative.

The ACM system offers trusted and secure door readers and multipurpose credential cards to keep security at the forefront of your facility.



LEARN MORE



For full list of part numbers including credentials and MSI-programmed versions, contact your <u>local sales</u> representative.

POWER SUPPLIES

High-efficiency, cost-effective power supplies from LifeSafety Power provide all the power needed for up to 16-door applications.

	LifeSafety Povver		
DETAILS			
MODEL NAME	LIFESAFETY POWER	ELMDENE ¹	
	AC-LSP-2DR-MER	AC-ELM-1DR	
	AC-LSP-2DR-MER-LCK	AC-ELM-2DR	
	AC-LSP-4DR-MER	AC-ELM-4DR	
PART NUMBER	AC-LSP-4DR-MER-LCK	AC-ELM-4/12DR-EXP	
	AC-LSP-8DR-MER	AC-ELM-12DR	
	AC-LSP-8DR-MER-LCK	AC-ELM-4/12DR-EXP-LCK	
	AC-LSP-16DR-MER	AC-ELM-12DR-LCK	
	AC-LSP-16DR-MER-LCK	AC-ELM-ACCESS-EXP-PLATE	
Max. Number of Doors Supported	4DR: 4	1DR: 1	
	8DR: 8 16DR: 16	2DR: 2 4DR: 4	
	1051.10	12DR: 12	
Features	Designed to house Mercury Security controllers	Designed to house Mercury Security controllers	
	Separate 24 VDC circuit provides lock power within the same enclosure, saving the cost of added hardware and installation time 13.8 VDC 4A output supplies continue	13.8 VDC 4A output supplies continuous full rated current to load	
		Additional 0.5A to charge standby battery	
		Modular construction for ease of maintenance and installation	



LEARN MORE

¹ Listed products from Elmdene are only available in the European Union and the United Kingdom.

8

MSRP FROM \$551

WIRELESS LOCK INTEGRATIONS

The ACM system seamlessly integrates with third-party wireless locks for you to combine all of the components of an access controlled door into a simplified all-in-one system that saves time and costs.

DETAILS					4
MODEL NAME	SCHLAGE AD SERIES LOCKS	SCHLAGE PIM400 & PIM300	SCHLAGE LE/B & NDE/B LOCKS	SCHLAGE CONTROL MOBILE ENABLED LOCKS	VON DUPRIN RU/RM CRASHBARS
PART NUMBER	AC-SCH-AD400-CUSTOM AC-SCH-AD300-CUSTOM (WIRED) AC-SCH-993-CUSTOM (CRASHBAR)	AC-ALL-SCH-PIM400- 485-RSI AC-ALL-SCH-PIM400- 1501-LC AC-ALL-SCH-PIM400-TD2 AC-ALL-SCH-PIB300-2D	AC-SCH-NDE-CUSTOM AC-SCH-LE-CUSTOM	AC-SCH-CONTROL- BE467F-CUSTOM AC-SCH-CONTROL- FE410F-CUSTOM	AC-SCH-RU- VOND-3-47258681 AC-SCH-RU- VOND-4-47258682 AC-SCH-RM- VOND-3-47258683 AC-SCH-RM- VOND-4-47258684
	CALL FOR PRICE	MSRP from \$664	CALL FOR PRICE	MSRP from \$559	MSRP from \$956
Features	Upgrade to new tech- nologies without taking locks off the door Cylindrical, mortise, mortise deadbolt and exit trim chassis options Built-in credential reader and access control sensors for simplified installation FIPS 201-2 compliant	Standard IP addressable intelligent controller for up to 16 AD Series wireless devices Manage up to 240,000 cardholders and 50,000 transactions in memory PoE compliant to IEEE 802.3af	Affordably extend electronic access control deeper into your facility Packaged with credential reader and access control sensors for simplified installation LE mortise locks can be ordered with LED indicator, interior push button (IPB) or deadbolt for tailored applications NDEB cylindrical locks can be ordered with IPB to extend the lock to include storeroom, office, privacy and apartment	Designed for multifamily residences Allow residents to gain access using a smart credential or their smartphone Eliminate the cost and hassle of keys Available as a deadbolt or interconnect lock	Provide greater perimeter security for K-12 schools Enable remote undogging and door status monitoring Modular kit retrofits existing 98/99 and 33A/35A series devices


LEARN MORE



Not all wireless locks products are available in all regions, please contact your <u>local sales representative</u> to confirm availability.


WIRELESS LOCK INTEGRATIONS

The ACM system seamlessly integrates with third-party wireless locks for you to combine all of the components of an access controlled door into a simplified all-in-one system that saves time and costs.



FEDERAL GOVERNMENT SOLUTIONS

The ACM system is FIPS 201-2 compliant and is a certified solution on the GSA Approved Product List (APL), meeting the Personal Identity Verification (PIV) requirements mandated for U.S. federal employees and contractors. Customers can conveniently and reliably purchase all components of this fully compliant, GSA-approved FICAM solution directly from Avigilon.



pivCLASS RPKCL40 Contact/ Contactless Reader with PIN VAS0300 Rev. B.1 (APL# 10008)

Authentication Module Configuration

pivCLASS RP40 Contactless Reader (APL#10003)

(APL# 10006)

Reader with PIN (APL# 10007)

10026)

pivCLASS RKCLB40 Contact/ Contactless Reader with PIN & BIO (APL# 10052)

5.12.0

1.29.1)

HID MR52-S3 Two **Beader Interface Module** (Firmware 3.21.0)

> HID MR62e Reader Interface Module (Firmware 3.21.x)

LEARN MORE



8)

pivCLASS RK40 Contactless Reader + PIN (APL# 10004)

pivCLASS RPK40 Contactless Reader + PIN (APL# 10005)

pivCLASS R40 Contactless Reader

pivCLASS RKCL40 Contact/Contactless

pivCLASS RPKCL40 Contact/ Contactless Reader with PIN (APL# 10008)

pivCLASS RPKCLB40 Contact/ Contactless Reader with PIN & BIO (APL#

pivCLASS R10 Contactless Reader (APL# 10085)

BIOMETRIC SOLUTIONS

The integration of ACM with ViRDI's biometric fingerprint reader technology provides further safeguards to high security environments with an extra form of identification.

DETAILS	-		
MODEL NAME	VIRDI ENROLLMENT USB FINGERPRINT READER	VIRDI IP65 FINGERPRINT SMARTCARD READER WITH KEYPAD	VIRDI IP65 FINGERPRINT SMARTCARD READER
PART NUMBER	AC-VT-READ-BIO-USB-FOH02-SC	AC-VT-READ-BIO-RFID-AC5000SC-BLK-NA	AC-VT-READ-BIO-RFID-AC2000SC-NA
	MSRP from \$235	MSRP from \$1,338	MSRP from \$892
Features	Seamless integration between VIRDI's Biometrics Enrollment Manager interface and ACM to add and remove biometric identities	Seamless integration between VIRDI's Biometrics Enrollment Manager interface and ACM to add and remove biometric identities	Seamless integration between VIRDI's Biometrics Enrollment Manager interface and ACM to add and remove biometric identities
	Easily set up and manage biometric identities directly from ACM	IP65 rating for dust and water resistance	Secure and convenient access with Bluetooth and VIRDI's UNIS B plus mobile application
	Authenticate individual using one-to-one biometric verification	OSDP compatible with ACM controllers integration	IP65 rating for dust and water resistance
		Simplify operation with graphic UI and customizable 2.8" Color TFT LCD background	OSSP compatible with ACM controllers integration

LEARN MORE



VISITOR MANAGEMENT

ACM integrates with HID Global's EasyLobby Secure Visitor Management software, which allows organizations to automate the entire process of registering a visitor, printing a badge and capturing detailed information in seconds by simply scanning an ID.

 \sim

DETAILS			Red	
MODEL NAME	ACM INTEGRATION WITH HID GLOBAL EASYLOBBY SOFTWARE	HID GLOBAL SNAPSHELL LICENSE CARD SCANNER	ASSURETEC ID-150 CARD SCANNER	DYMO 450 TURBO THERMAL PRINTER
PART NUMBER	AC-HID-EL-96000-SVM10	AC-HID-EL-SS-R2	AC-HID-EL-AST-ID150	AC-HID-EL-DYMO-450T
	MSRP from \$4,936	MSRP from \$2,773	MSRP from \$4,396	MSRP from \$625
Features	EasyLobby visitor records are automatically updated to ACM with identity information Streamlines enrollment with pre-registration or self- registration options Improves security by identifying who is in a facility quickly and accurately, especially in emergency situations Conduct analysis and reporting on visitor data, quickly and easily	Leverages Optical Character Recognition (OCR) to read driver's licenses and ID cards quickly and accurately Easy-to-use with no moving parts and compact design takes up minimal counter space	Reads and verifies identity documents such as driver's licenses and IDs quickly and accurately, including the photo	Prints temporary badges for increased security and visibility of visitors Eliminates the cost of ink or toner with direct thermal printing technology


LEARN MORE

INTRUSION PANELS INTEGRATION

MSRP FROM \$443

8

Centrally monitor and control intrusion objects and access events from the ACM system for visual verification of alerts and faster responses. Operators can manually arm or disarm areas and leverage ACM capabilities to automate the intrusion system with access control events.



LEARN MORE



ACM VERIFY VIRTUAL STATIONS

ACM Verify allows any browser-enabled smart device to act as a virtual station. It works by recording and confirming an individual's identity using a PIN code, enabling you to extend the capability of your access system to locations where physical access doors are not feasible.

DETAILS

MODEL NAME	ACM VERIFY
	AC-SW-LIC-AVO-VER-5VS-6-P
PART NUMBER	AC-SW-LIC-AVO-VER-16VS-6-P
Features	Device pairing allows you to easily link a device to a virtual station for greater security
	Verify profiles by comparing a person's appearance with a saved database image
	Send verification events to ACM and view a list of recorded personnel at each virtual station
	Activate global actions from events generated by virtual stations
	Enable or disable virtual stations from ACM
	Suited for sites that do not have access controlled doors or locks such as outdoor mustering stations for fire drills, a bus for school trips or a work area in an open-plan office

LEARN MORE



MSRP FROM \$409



For more information, visit motorolasolutions.com/en_us/video-security-access-control.html



MOTOROLA, MOTO, MOTOROLA SOLUTIONS and the Stylized M Logo are trademarks or registered trademarks of Motorola Trademark Holdings, LLC and are used under license. AVIGILON, the AVIGILON logo, AVIGILON CONTROL CENTER, ACC, ACCESS CONTROL MANAGER, ACM, LIGHTCATCHER, HDSM SmartCodec, AVIGILON APPEARANCE SEARCH, and AVIGILON PRESENCE DETECTOR are trademarks of Avigilon Corporation. Other names or logos mentioned herein may be the trademarks of their respective owners. Avigilon Corporation protects its innovations with patents issued in the United States of America and other jurisdictions worldwide (see avigilon.compytaents). Unless stated explicitly and in writing, no lense is granted with respect to any copyright, industrial design, trademark, patent or other intellectual property rights of Avigilon Corporation or its licensors © 2022, Motorola Solutions. All rights reserved. 09-2022 [JS12]